Analysis of a Fire Retardant Glass Fiber Reinforced Epoxy Composites by Using MCDM DEMETAL Method

Nayeemuddin¹, Umme Salma²

¹(Department of Mechanical Engineering, KBN College of EngineeringKalaburagi, India) ²(Department of Mechanical Engineering, KBN College of EngineeringKalaburagi, India)

Abstract:

Fire retardant glass fiber-reinforced epoxy composites the chemical reaction is called combustion fuel or other materials Reacts rapidly with oxygen, light, Heat and flame Burning occurs when given Retardants are chemicals that prevent the start of a fire or slow growth retardation are used in products. Fire retardant Glass fibre reinforced epoxy composites in the construction Industry (cold Station construction) Planes, land and water used in vehicles etc. Unfortunately, epoxy is flammable and emits significant amounts of fumes and gases, therefore presenting a potential hazard to life and property. DEMATEL (Decision Making Trial and Evaluation Laboratory) They are divided into analyses using the Fire retardant glass fibre reinforced epoxy composites in Heat release rate, Peak heat release rate (PHRR), Fire growth rate (FIGRA), Total heat release, Time-to-ignition (TTI) is Evaluation Parameters Fire retardant glass fibre reinforced epoxy composites in the value. The heat release rate is got the first rank whereas the Peak heat release rate (PHRR) is having the lowest rank. **Key Word:** MCDM; DEMETAL; TTI; FIGRA; PHRR.FRP; EP

Date of Submission: 26-12-2022

Date of Acceptance: 07-01-2023

I. Introduction

A fireplace retardant is used to forestall or sluggish the spread of the fireplace by physically preventing it or by inflicting a chemical reaction. Fire is a chemical response in which strength is produced in the form of warmth. The chemical response is known as combustion. Combustion happens when gasoline or other fabric reacts swiftly with oxygen, mild, warmness, and flame retardants are chemical substances used at the start of a fire's gradual development as Inhibitory substances. To Build a Fire is the tale of a younger miner who comes to the Yukon to locate gold. Against the advice of a skilled miner, he travels to his camp on a chilly, windy afternoon. He falls through a few pieces of ice and receives his ft wet. They were many clients from the nineteen seventies and commercial products to reduce the flammability of materials were used. Flame retardants the following are often included in merchandise. 200°C constant for 620-630 minutes fireplace-resistant phosphorus at temp epoxy resins containing that lifetime prediction analysis was established the new PFR is made of epoxy resins to improve fireplace-block houses, ESP as a green flame retardant can be used successfully. This is due to fibreglass in nature being non-flammable by remaining stable in the hearth as much as 830 °C for electrical glass and S-glass 1050 °C for types and is inactive for firing underneath one hundred heat fluxes. 125 kW/m2 DEMATEL is a kind of architecture modelling method, which is of a machine scope between components and is useful for studying impact relationships. DEMATEL is used to affirm the relationship/interdependence between factors or to mirror the relative diploma of relationships between them taken into consideration as a useful approach to picking out the purpose-impact chain factors of a complex machine. It involves assessing relationships between factors and identifying critical ones through a visible structural version.

II. Fire retardant Glass Fiber Reinforced Epoxy Composites

This Fire retardants Halogenated glass fibre-reinforced epoxy composites are extensively used to enhance the popularity of polymer materials. However, a few fire retardants, consisting of polybrominated biphenyl ethers (PBDEs) and polybrominated biphenyls (PBB), launch sizable amounts of poisonous and corrosive gases for the duration of combustion, which continuously creates environmental mental and environmental pollution and purpose bioaccumulation [10]. Glass fibre reinforced epoxy composites exhibit many blessings in engineering fields which include buildings (bloodless save creation), plane, land and water motors, chemical agencies, defence, clinical packages, biomechanics, home equipment, among others in the listing of fibre reinforced polymer (FRP) composites. Sports, robots and machines due to fantastic houses inclusive of high-particular stiffness and electricity, enlargement [1]. Epoxy (EP) resin is widely utilized in the intimate bonding of additives associated with human lifestyles its wonderful itching resistance, insulation and

Due to engine Residences. Also, EP is extensively used in corrosion-resistant coatings for metallic structures. Also, a few massive oil tanks and marine oil floors are corrosion resistant and to be covered with fireproof coating Functionality based on epoxy resin Wide application of coating materials have opportunities. However, epoxy coating substances [4] may additionally emit huge amounts of warmth, smoke, carbon monoxide, and different poisonous gases while burning. They affect filler structure and particle geometry (range grapheme blends are mentioned. epoxy compounds and grapheme with different fillers combinations of materials stable grapheme for epoxy compounds offered as a promising prospect [5]. Awareness of the houses of natural fibrebased epoxy composites to satisfy engineering desires has elevated. Fibre, with map values of 12.5 and eleven.9, respectively, as its power extended with progressed interfacial adhesion. In addition, abaca exhibited high electricity whilst absorbing moisture [2]. Phosphorus-Based Epoxy Gel coat Formulations We organized epoxy resin-based gel coats with five %, fabric the usage of the in tumescent flame retardant (FR) Ammonium Polyphosphate (APP) and their heat equilibrium, mirror change determine the temperature we in comparison the cross-linking reaction enthalpy and hearth efficiency with non-fire. Note we have included compounds [3]. Epoxy resins (EP) are used internationally in adhesives, electronic additives, and aerospace industries. Surface coatings, composite matrices, castings, and ovens have the capacity, which is theirs, to over-generalized overall Controls performance. Programs due to protection concerns. Hence, epoxy resin hearth retardancy Improvement is essential [6]. Fire retardancy of epoxy coatings with the aid of using incorporation of multiwall carbon annotates (MWCNTs). The consequences showed that Substrate 0, five wt% MWCNTs /coated with epoxy coatings reduced the lowest temperature by using ninety C and improved the residue through Compared to pure epoxy coating Burned for 60 minutes Then 2.87%.14 U and Many people. Flame retardants are organized through a way of fictionalization of grapheme containing nitrogen and phosphorus.1 [7]. Excess phosphorus and nitrogen to its mineral backbone with the content of fireproof and self-extinguishing ingredients are not simple, however additionally its for excessive heat balance. However, coupling of LBPs nanofillers has not regularly been tried. With their correct flame resistance and comparatively reactive phosphorus-chlorine bonds, LPPs Linear Polyphosphate (LPP) / Flame MoSe2 hybrids encourage reading for prevention programs [8]. This study first brought 4 Floor pre-treatment processes to pre-regulate BF, then BF was modified by using way of γ aminopropylalkoxysilane (KH550) Bisalt Piper Bolstered In EP to prepare epoxy compounds Second, a progressed pre-treatment technique and BF modified with the aid of KH550 were delivered to the Basalt fibre named EP/AP750/BF-AT Flame for preparing reinforced EP/AP750 Retardant epoxy (EP/AP750). Then, of those compounds Mechanical, thermal and stove houses are systematically inspected were made. The most important finding of this study is that surface treatment of basalt fibre and basalt fibre-primarily based epoxy mechanics of composites Purification of the relationship between houses [9]. For structural metal packages, Reinforced epoxy coatings take a look at (SST) and restricting oxygen index (LOI) checks performed usual overall performance to demonstrate the results of hybrid nanofillers of Nano fillers with matrix Dispersion is classified with the resource of Transmission electron microscopy (TEM). EGO0.6 coatings are an excellent overall performance of anti-corrosion. One hundred and five E0 coating rated at 109 Ω .Cm) Coating reinforced with hybrid Nano fillers EGO0.6H0. Three, the other single studied and corrosion compared to hybrid Nano filler coatings showed further improvement in resistance All filled with Nano fillers epoxy coating samples are also LOI Slow burn in test confirmed behaviour [11]. Fire of hyper branched phosphorus and nitrogen compounds prevention.38 is top notch LOI results in charge and V-crossing the zero level indicated. P/N synergistic in flame retardancyIn addition to effect, In addition to the system of mutual trade expresses. Improves oven safety for maximum flame retardant modified EP Transparency of the material has flame retardancy at a cost [14]. Epoxy resin is a fireplace danger that is in the main meditated in the following factors. One, this is through the epoxy resin combustion test reduces PHRR and THR, charcoal after combustion and LOI Increases residual volume price. On the other hand, graphene In smoke suppression strain performance there is a certain incentive effect this is at the discount of TSP reflects well [15]. Epoxy matrix. Moreover, a gap became observed on the interface of APP debris and epoxy matrix, Not for ZIF-67 now. With APP/EP The balance of ZIF-67 compared to ZIF-sixty Step forward by seven at APP/EP to be important for mechanical housing It turned out to be a must, on the one hand, the anchor of ZIF-sixties seven may want to growth the precise surface place as a result of APP, ZIF-67APP and the contact area between the matrix is enlarged in addition, organic in the form of ZIF-67 2-methylimidazole structure In curing epoxy resins has a catalytic function [16]. The examiner 20, 35, 50, and seventy-five kW/m2 radiant heat of ATH and APP in temperature fluxes Jute with distinct weight sections Ignition and burning of epoxy compounds studied behavior Meaning grows to be additionally tested for thermal homes the usage of the transient aircraft supply technique. In addition to discussing the experimental effects, the evaluation turned into studied of precise or apparent parameters, of 2 retardants with amazing weight fractions study to identify compounds that do it. An analysis of the results was determined subsequent [13].

Heat release rate: Heat release rate (HRR) of fire is the rate of heat generation. This is usually joules per second or measured in watts, because of fire the output will produce more than one watt. For ease of measurement, MW or kilowatt is used

Peak heat release rate (PHRR): Peak HRR is during combustion Maximum heat process Defines output rate. Decomposition process Peak HRR occurs when it occurs maximum flammability of a substance Reliable in character and flashover capability considered as measurement

Fire growth rate (FIGRA): The rate of Fire development is the process of ignition and flame propagation depends on, defines its perimeter and after igniting a combustible surface the fire spreads or in the room Additional ingredients are added.

Total heat release: Total Heat output (THR) THR is the combustion of the cell is a measure of the heat energy generated during It is energy or surface area expressed in terms of normalized energy, For example, kWh m-2. It's hot under publication rates Integrated-burning time plot

Time-to-ignition (TTI): Fire development is the process of ignition and flame propagation depends on, defines its perimeter and after igniting a combustible surface, fire spreads or in the room additional ingredients are added. Time-to-ignition (dyke) is a exposed to a heat source How quickly when combustion occurs defines that at a given incident heat flux and in an oxygen-restricted environment.

III. DEMTEL

After 6 The DEMATEL method is a specific problem, pinup binding Work through problems and a hierarchical structure Contribute to identifying workable solutions Structural modelling techniques, for one reason Interrelationships between components of the organization Identifying dependencies and Basic concept of situational relations can affect and influence of elements Causal charting uses direction charts [15]. Built on the basic principle of DEMATEL, it executes Issues by visualization method Analyses and solves. Modelling this structure Approach adopts the form of a driven diagram, which is a causal effect for presenting values of influence between interrelated relationships and factors. By analysing the visual relationship of conditions between systemic Factors, all components of a causal group and the effect is divided into groups. It also provides researchers with Structure between system components Better understanding of the relationship and complexity for troubleshooting computer problems can find ways [16]. The DEMATEL system is integrated with Emergency management manage. in the manner proposed, it is not necessary to defuzzify obscure numbers before using the DEMATEL method. Therefore, this method is uncertain of whether evaluation will truly reflect the character. Finally, to get the final results from different aspects Twice in each integrated PPA We use DEMATEL, which is ours [17]. Decision Testing and Assessment Laboratory (DEMATEL). The DEMATEL method is a powerful method of gathering team knowledge to build a structured model and visualize the causal relationship of subsystems. But crisp values the ambiguity of the real world Is adequate reflection [18]. DEMATEL explores the interdependence between equity the number of investment factors and factors and ANP to assess their dependencies Integrated. This section is, first of all, DEMATEL Establishes network relationships through, secondly, for each factor ANP to increase weight compared to Uses. Third, a systematic data collection process is provided [19]. The DEMATEL method effectively calculates the consequences between criteria, which efficiently separates the set of complicated elements right into a sender organization and a recipient institution and transforms it right technique to choosing a management gadget Between alternate configurations Explicit Priority Weights come from, in addition, the ZOGP model allows companies to make full use of limited resources for planning to implement optimal management systems [20]. DEMATEL methods. This influence and causal Group barriers pro or Source for affected group barriers can be considered due. Therefore, to effectively implement electronic waste management, barriers belonging to a causal or an influential group Should be considered on a priority basis. Therefore, decision-makers need to determine obstacles the legal framework is strong Make sure there is controllable to minimize impact or influence barriers. Therefore, derived from ISM and DEMATEL methods the results are somewhat consistent. Integrated ISM DEMATEL Results for e-waste management constraints determines not only the structure but also the structure of the interactions between these barriers [21]. DEMATEL studies, specific purpose for which DEMATEL is used. categories: Factors or Only relationships between criteria The first type of clarification; the Second type is to identify the third category is relations of criteria and analysis of impact levels by doing the scale determines the weight [22]. DEMATEL method. Accordingly, the preliminary drawback (cluster one) became about topics including the comparative weights of selection makers in the DEMATEL approach who did now not well bear in mind linking to the team decision-making. Obviously, in a group decision-making hassle, regular decision-makers can always trust their factor of view and count on it to be prevalent via other selection-makers. This way the very last evaluation guides must be close to their judgments, and if the very last assessment effects are near their critiques, the choice maker is willing to simply accept it; otherwise, they may deny it. It is believed that a significant purpose for the aforementioned discrepancies lies in methods based on unstructured comparisons such as DEMATEL [23]. DEMATEL is widely accepted for analysing the overall relationship of factors and

classifying factors into cause and effect types. Therefore, this article considers each source as a criterion in decision-making. Based on DEMATEL, the significance and level of significance of each piece of evidence can deal with a mixture DEMATEL method with the source theory for better conclusions. In this article, instead of the comparative criteria provided by the experts in DEMATEL [24], the corresponding propositions between the bodies of sources are changed. The DEMATEL technique was used as well as creating causal relationships between criteria for evaluating the Integrated Multiple Scale Decision Making (MCDM) Outreach Personnel Program. Integrates DEMATEL and a new cluster-weighted system in which DEMATEL system is a company the reason for the complexity between the criteria is to visualize the structure of relationships it is also used to measure the influence of criteria. Buyukozkan and Ozturk can integrate ANP and DEMATEL an innovation in terms of technology have developed an approach, which is for companies to help determine important Six Sigma Projects and logistics specifically prioritize these projects Helps to identify companies [25].

IV. Results and Discussion

	Heat release rate	Peak heat release rate (PHRR)	Fire growth rate (FIGRA)	Total heat release	Time- to- ignition (TTI)	Sum
Heat release rate	0	1	4	2	2	9
Peak heat release						
rate (PHRR)	3	0	2	1	1	7
Fire growth rate (FIGRA)	2	1	0	3	2	8
Total heat release	2	3	2	0	2	9
Time-to-ignition (TTI)	2	1	1	2	0	6

Table 1. Fire retardant glass fibre reinforced epoxy composites

Table 1 shows that DEMATEL Decision making trail and evaluation laboratory in Fire retardant glass fibre reinforced epoxy composites with respect to Heat release rate, Peak heat release rate (PHRR), Fire growth rate (FIGRA), Total heat release, Time-to-ignition (TTI).

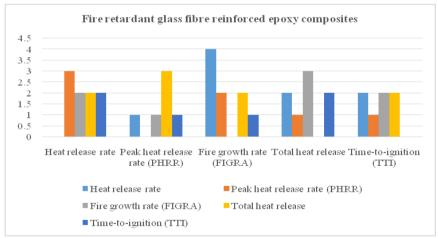


Figure 1. Fire retardant glass fibre reinforced epoxy composites

Figure 1 shows that DEMATEL Decision making trail and evaluation laboratory in Fire retardant glass fibre reinforced epoxy composites with respect to Heat release rate, Peak heat release rate (PHRR), Fire growth rate (FIGRA), Total heat release, Time-to-ignition (TTI). It is the Fire retardant glass fibre reinforced epoxy composites and comparison of Fire retardant glass fibre reinforced epoxy composites is sum of the image.

	Heat release rate	Peak heat release rate (PHRR)	Fire growth rate (FIGRA)	Total heat release	Time-to- ignition (TTI)
Heat release rate	0	0.111111111	0.4444444	0.222222222	0.222222222
Peak heat release rate					
(PHRR)	0.333333333	0	0.22222222	0.111111111	0.111111111
Fire growth rate	0.222222222	0.111111111	0	0.333333333	0.222222222

 Table 2. Normalization of direct relation matrix

DOI: 10.9790/1684-2001010110

(FIGRA)					
Total heat release	0.222222222	0.333333333	0.22222222	0	0.222222222
Time-to-ignition (TTI)	0.222222222	0.111111111	0.11111111	0.222222222	0

Table 2 shows that the Normalising of direct relation matrix in Heat release rate, Peak heat release rate (PHRR), Fire growth rate (FIGRA), Total heat release, Time-to-ignition (TTI). With respect to Heat release rate, Peak heat release rate (PHRR), Fire growth rate (FIGRA), Total heat release, Time-to-ignition (TTI) the diagonal value of all the data set is zero.

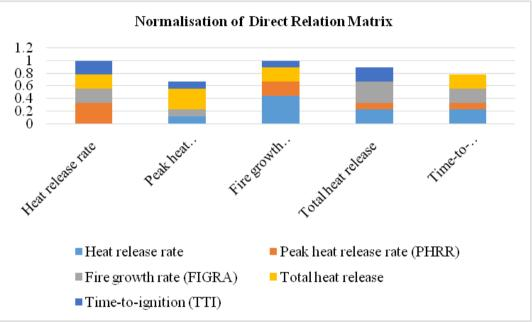


Figure 2. Normalization of Direct Relation Matrix

Figure 2 Shows that chart for Normalizing of direct relation matrix Heat release rate, Peak heat release rate (PHRR), Fire growth rate (FIGRA), Total heat release, Time-to-ignition (TTI) has Different value.

	Heat release rate	Peak heat release rate (PHRR)	Fire growth rate (FIGRA)	Total heat release	Time-to- ignition (TTI)
Heat release rate	0	0.11111	0.44444444	0.222222	0.222222
Peak heat release rate (PHRR)	0.3333333	0	0.222222222	0.111111	0.111111
Fire growth rate (FIGRA)	0.2222222	0.11111	0	0.333333	0.222222
Total heat release	0.2222222	0.33333	0.222222222	0	0.222222
Time-to-ignition (TTI)	0.2222222	0.11111	0.111111111	0.222222	0

Table 3. Calculate the	Total Relation Matrix
------------------------	-----------------------

Table 3 Shows the Calculate the total relation matrix in Fire retardant glass fibre reinforced epoxy composites Heat release rate, Peak heat release rate (PHRR), Fire growth rate (FIGRA), Total heat release, Time-to-ignition (TTI) is Calculate the Value.

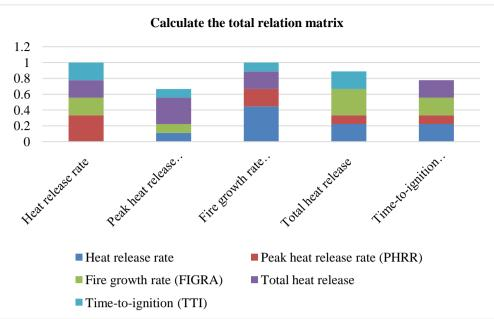


Figure 3. Calculate the Total Relation Matrix

Figure 3 shows the Calculate the Total Relation Matrix in Fire retardant glass fibre reinforced epoxy composites Heat release rate, Peak heat release rate (PHRR), Fire growth rate (FIGRA), Total heat release, Time-to-ignition (TTI) is Calculate the Value.

Table 4. $T = Y(I-Y)-1$, $I = Identity matrix$					
1	0	0	0	0	
0	1	0	0	0	
0	0	1	0	0	
0	0	0	1	0	
0	0	0	0	1	

Table 4 Shows the T = Y(I-Y)-1, I = Identity matrix in Fire retardant glass fibre reinforced epoxy composites Heat release rate, Peak heat release rate (PHRR), Fire growth rate (FIGRA), Total heat release, Time-to-ignition (TTI) is the common Value.

Table 5. Y Value					
0	0.111111	0.444444	0.222222	0.222222	
0.333333	0	0.222222	0.111111	0.111111	
0.222222	0.111111	0	0.333333	0.222222	
0.222222	0.333333	0.222222	0	0.222222	
0.222222	0.111111	0.111111	0.222222	0	

Table 5 Shows the Y Value in Fire retardant glass fibre reinforced epoxy composites is Heat release rate, Peak heat release rate (PHRR), Fire growth rate (FIGRA), Total heat release, Time-to-ignition (TTI) is the Calculate the total relation matrix Value and Y Value is the same value.

Table 6. I-Y Value					
1	-0.11111	-0.44444	-0.22222	-0.22222	
-0.33333	1	-0.22222	-0.11111	-0.11111	
-0.22222	-0.11111	1	-0.33333	-0.22222	
-0.22222	-0.33333	-0.22222	1	-0.22222	
-0.22222	-0.11111	-0.11111	-0.22222	1	

Table 6 Shows the I-Y Value Fire retardant glass fibre reinforced epoxy composites is Heat release rate, Peak heat release rate (PHRR), Fire growth rate (FIGRA), Total heat release, Time-to-ignition (TTI) table 4 T= Y(I-Y)-1, I= Identity matrix and table 5 Y Value Subtraction Value.

Table 7. (I-Y)-I Value					
2.564094701	1.238162	1.961298	1.699092	1.520792	
1.550601079	1.924865	1.548393	1.341389	1.200626	
1.610770363	1.153705	2.489573	1.627331	1.401006	
1.734973013	1.378373	1.790174	2.465285	1.48436	
1.306611874	0.923516	1.282323	1.255275	1.956882	

Table 7.	(I-Y)-1Value
----------	------	----------

Table 7 Shows the (I-Y)-1Value Fire retardant glass fibre reinforced epoxy composites is Heat release rate, Peak heat release rate (PHRR), Fire growth rate (FIGRA), Total heat release, Time-to-ignition (TTI) Table 6 shown the Minverse Value. Table 8 Total Deletion motrix (T)

Table 8. Total Relation matrix (T)					
		Total Re	elation matri	x (T)	
Heat release					
rate	1.564094701	1.238162	1.961298	1.699092	1.520792
Peak heat					
release rate					
(PHRR)	1.550601079	0.924865	1.548393	1.341389	1.200626
Fire growth					
rate (FIGRA)	1.610770363	1.153705	1.489573	1.627331	1.401006
Total heat					
release	1.734973013	1.378373	1.790174	1.465285	1.48436
Time-to-					
ignition (TTI)	1.306611874	0.923516	1.282323	1.255275	0.956882

Table 8 shows the Total Relation Matrix the direct relation matrix is multiplied with the inverse of the value that the direct relation matrix is subtracted from the identity matrix.

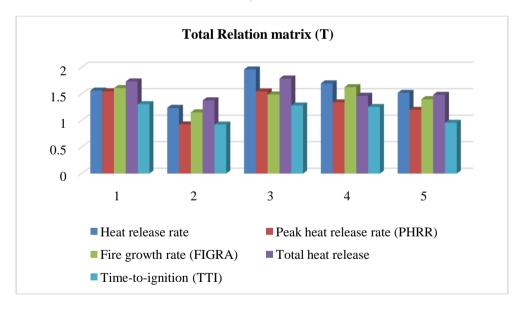


Figure 4. Total Relation Matrix (T)

Figure 4shows The Total Relation Matrix the direct relation matrix is multiplied with the inverse of the value that the direct relation matrix is subtracted from the identity matrix.

Table 9. Fire retardant glass fibre reinforced epoxy composites Ri, Ci Value

	Ri	Ci
Heat release rate	7.98344	7.767051
Peak heat release rate (PHRR)	6.565873	5.618621
Fire growth rate	7.282385	8.071762

(FIGRA)		
Total heat release	7.853165	7.388371
Time-to-ignition (TTI)	5.724607	6.563665

Table 9 shows the Environmental Impact Assessment Ri, Ci Value Heat release rate is showing the Highest Value for Ri and Time-to-ignition (TTI) is showing the lowest value. Fire growth rate (FIGRA) is showing the Highest Value for Ci and Peak heat release rate (PHRR) is showing the lowest value.

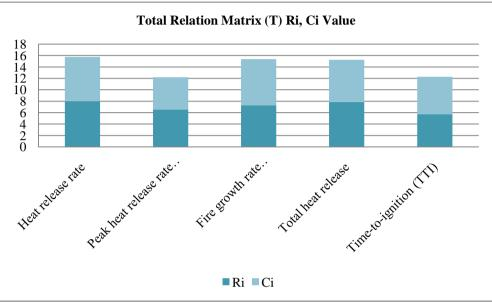


Figure 5. Total Relation Matrix (T) Ri, Ci Value

Figure 5shows the Total Relation Matrix (T) Ri, Ci Value Fire retardant glass fibre reinforced epoxy composites is Heat release rate, Peak heat release rate (PHRR), Fire growth rate (FIGRA), Total heat release, Time-toignition (TTI). Heat release rate showing the highest value for Total Relation Matrix (T) Ri, Ci Value and Peak heat release rate (PHRR) is showing the lowest value.

Tuble 10, calculation of fair of and fair of 10 out the cause that Effect						
	Ri+Ci	Ri-Ci	Rank	Identity		
Heat release rate	15.75049	0.216389	1	cause		
Peak heat release rate (PHRR)	12.18449	0.947252	5	cause		
Fire growth rate (FIGRA)	15.35415	-0.78938	2	effect		
Total heat release	15.24154	0.464794	3	cause		
Time-to-ignition (TTI)	12.28827	-0.83906	4	effect		

Table 10. Calculation of Ri+Ci and Ri-Ci To Get The Cause And Effect

Table 10 shows the Calculation of Ri+Ci and Ri-Ci to Get the Cause and Effect. Fire retardant glass fibre reinforced epoxy composites is Heat release rate, Peak heat release rate (PHRR), Fire growth rate (FIGRA), Total heat release, Time-to-ignition (TTI) of Heat release rate, Peak heat release rate (PHRR), Total heat release is Showing the highest Value of cause. Fire growth rate (FIGRA), Total heat release showing the lowest Value of effect.

Table II. T Matrix Value						
1.564095	1.238162	1.961298	1.699092	1.520792		
1.550601	0.924865	1.548393	1.341389	1.200626		
1.61077	1.153705	1.489573	1.627331	1.401006		
1.734973	1.378373	1.790174	1.465285	1.48436		
1.306612	0.923516	1.282323	1.255275	0.956882		

Table 11 shows the T Matrix Value Calculate the Average of the Matrix and Its Threshold Value (Alpha) **Alpha 1.416378803** if the T matrix value is greater than threshold value then bolds it.

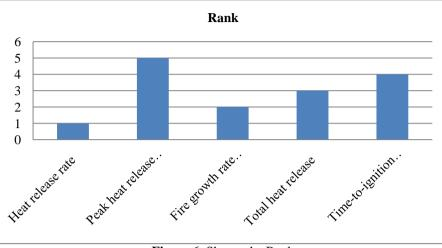


Figure 6. Shown the Rank

Figure 6shows the Rank using the DEMATEL for Fire retardant glass fibre reinforced epoxy composites. Heat release rate is got the first rank whereas is the Peak heat release rate (PHRR) is having the Lowest rank.

V. Conclusion

Fire retardants Halogenated glass fibre-strengthened epoxy composites are widely used to improve the popularity of polymer substances. However, a few fireplace retardants, inclusive of polybrominated biphenyl environmental pollutants and reason bioaccumulation. Glass fibre strengthened epoxy composites showcase many blessings in engineering fields inclusive of buildings (bloodless save construction), planes, and appliances, among others inside composites. Sports, robots and machines because of outstanding homes which include excessive-unique stiffness and electricity, massive damping, wonderful resistance to corrosion and coffee thermal expansion. The DEMATEL technique can Specific hassle, pinup Bound problems, and structural modelling techniques that could make contributions to identifying solutions that may paintings through a hierarchical structure, figuring out the interdependence among the components of an enterprise for a motive, and influencing the fundamental Concept of situational family members and Due to the effect of the elements The chart makes use of a lot the directional graphs. DEMATEL (Decision Making Trial and Evaluation Laboratory) They are divided into the analysis of the usage of the Fire retardant glass fibre bolstered epoxy composites in Heat launch price, Peak warmth release rate (PHRR), Fire growth rate (FIGRA), Total warmth launch, Time-to-ignition (TTI) is Evaluation Parameters Fire retardant glass fibre strengthened epoxy composites within the value. Heat launch fee is given the first rank while the Peak heat launch fee (PHRR) is having the lowest rank

References

- Shen, Ming-Yuan, Chen-Feng Kuan, Hsu-Chiang Kuan, Cing-Yu Ke, and Chin-Lung Chiang. "Study on preparation and properties of agricultural waste bagasse eco-type bio-flame-retardant/epoxy composites." Journal of Thermal Analysis and Calorimetry 144, no. 2 (2021): 525-538.
- [2]. Shahari, Shazzuan, M. Fathullah, Mohd Mustafa Al Bakri Abdullah, Z. Shayfull, Mozammel Mia, and VerticEridani Budi Darmawan. "Recent developments in fire retardant glass fibre reinforced epoxy composite and geopolymer as a potential fire-retardant material: A review." Construction and Building Materials 277 (2021): 122246.
- [3]. Dong, Huixin, Wei Liu, Wenjiao Chen, Tingting Feng, Yaxuan Wang, JunxiuPiao, Jinyong Ren et al. "Novel C3N4/PANI@ PA for enhancement of fire protection and smoke suppression in intumescent fire retardant epoxy coatings." Progress in Organic Coatings 161 (2021): 106496.
- [4]. Szeluga, Urszula, SławomiraPusz, BogumiłaKumanek, Karolina Olszowska, AnastasiiaKobyliukh, and Barbara Trzebicka. "Effect of graphene filler structure on electrical, thermal, mechanical, and fire retardant properties of epoxy-graphene nanocomposites-a review." Critical Reviews in Solid State and Materials Sciences 46, no. 2 (2021): 152-187.
- [5]. Suriani, M. J., FathinSakinahMohdRadzi, R. A. Ilyas, Michal Petrů, S. M. Sapuan, and C. M. Ruzaidi. "Flammability, tensile, and morphological properties of oil palm empty fruit bunches fiber/pet yarn-reinforced epoxy fire retardant hybrid polymer composites." Polymers 13, no. 8 (2021): 1282.
- [6]. Pomázi, Ákos, and Andrea Toldy. "Development of fire retardant epoxy-based gelcoats for carbon fibre reinforced epoxy resin composites." Progress in Organic Coatings 151 (2021): 106015.
- [7]. Bao, Xiaohui, Fangyi Wu, and Jiangbo Wang. "Fire Retardancy and Thermal Degradation Kinetics of Epoxy Composites Containing Polyaminopropylphenylsilsesquioxane." Journal of Macromolecular Science, Part B 60, no. 5 (2021): 381-390.
- [8]. Huang, Shan, Lei Wang, Yuchen Li, Chaobo Liang, and Junliang Zhang. "Novel Ti3C2Tx MXene/epoxy intumescent fire- retardant coatings for ancient wooden architectures." Journal of Applied Polymer Science 138, no. 27 (2021): 50649.

- [9]. Xiao, Yuling, Guangyong Jiang, Chao Ma, Xia Zhou, Chenyu Wang, Zhoumei Xu, Xiaowei Mu, Lei Song, and Yuan Hu. "Construction of multifunctional linear polyphosphazene and molybdenum diselenide hybrids for efficient fire retardant and toughening epoxy resins." Chemical Engineering Journal 426 (2021): 131839.
- [10]. Guo, Yu, Meihui Zhou, Guang-Zhong Yin, Ehsan Kalali, Na Wang, and De-Yi Wang. "Basalt fiber-based flame retardant epoxy composites: preparation, thermal properties, and flame retardancy." Materials 14, no. 4 (2021): 902.
- [11] Krishna Kumar TP, M. Ramachandran, SathiyarajChinnasamy, "Investigation of Public Transportation System Using MOORA Method", REST Journal on Emerging trends in Modelling and Manufacturing, 6(4), (2020):124-129.
- [12]. Kabeb, SitiMaznah, Azman Hassan, Faiz Ahmad, Zurina Mohamad, Zalilah Sharer, and Munirah Mokhtar. "Synergistic effects of hybrid nanofillers on graphene oxide reinforced epoxy coating on corrosion resistance and fire retardancy." Journal of Applied Polymer Science 139, no. 7 (2022): 51640.
- [13]. Dai, Shengsong, Xuejun Yu, Rui Chen, Hong Zhou, and Zhiquan Pan. "Transparent epoxy resin material with excellent fire retardancy enabled by a P/N/S containing flame retardant." Journal of Applied Polymer Science 138, no. 16 (2021): 50263.
- [14]. Liu, Quanyi, Yinlong Zhao, Shansong Gao, Xiong Yang, Rong Fan, MaoyongZhi, and Ming Fu. "Recent advances in the flame retardancy role of graphene and its derivatives in epoxy resin materials." Composites Part A: Applied Science and Manufacturing 149 (2021): 106539.
- [15]. T. NareshBabu, M. Ramachandran, SathiyarajChinnasamy, AshwiniMurugan, "The Evaluation of Third-party Logistics Services Using Complex Proportional Assessment", REST Journal on Banking, Accounting and Business, 1(1), (2022):14-22.
- [16]. Shao, Zhu-Bao, Jing Zhang, Rong-Kun Jian, Chang-Chun Sun, Xiao-Lu Li, and De-Yi Wang. "A strategy to construct multifunctional ammonium polyphosphate for epoxy resin with simultaneously high fire safety and mechanical properties." Composites Part A: Applied Science and Manufacturing 149 (2021): 106529.
- [17]. Basnayake, Asanka P., Juan P. Hidalgo, and Michael T. Heitzmann. "A flammability study of aluminium hydroxide (ATH) and ammonium polyphosphate (APP) used with hemp/epoxy composites." Construction and Building Materials 304 (2021): 124540.
- [18]. Shieh, Jiunn-I., Hsin-Hung Wu, and Kuan-Kai Huang. "A DEMATEL method in identifying key success factors of hospital service quality." Knowledge-Based Systems 23, no. 3 (2010): 277-282.
- [19]. Lin, Ru-Jen. "Using fuzzy DEMATEL to evaluate the green supply chain management practices." Journal of cleaner production 40 (2013): 32-39.
- [20]. ŠathiyarajChinnasamy, M. Ramachandran, Chinnasami Sivaji, "A Study on Ultraviolet Radiation and Its Effects", REST Journal on Advances in Mechanical Engineering, 1(2), (2022):1-9
- [21]. Li, Ya, Yong Hu, Xiaoge Zhang, Yong Deng, and SankaranMahadevan. "An evidential DEMATEL method to identify critical success factors in emergency management." Applied Soft Computing 22 (2014): 504-510.
- [22]. Wu, Wei-Wen, and Yu-Ting Lee. "Developing global managers' competencies using the fuzzy DEMATEL method." Expert systems with applications 32, no. 2 (2007): 499-507.
- [23]. Lee, Wen-Shiung, Alex YiHou Huang, Yong-Yang Chang, and Chiao-Ming Cheng. "Analysis of decision making factors for equity investment by DEMATEL and Analytic Network Process." Expert Systems with Applications 38, no. 7 (2011): 8375-8383.
- [24]. Tsai, Wen-Hsien, and Wen-Chin Chou. "Selecting management systems for sustainable development in SMEs: A novel hybrid model based on DEMATEL, ANP, and ZOGP." Expert systems with applications 36, no. 2 (2009): 1444-1458.
- [25]. Kumar, Ashwani, and Gaurav Dixit. "An analysis of barriers affecting the implementation of e-waste management practices in India: A novel ISM-DEMATEL approach." Sustainable Production and Consumption 14 (2018): 36-52.
- [26]. Dhiraj V. Astonkar, M. Ramachandran, PrabakaranNanjundan, Malarvizhi Mani, "Analysis of Blind Spot in Heavy Vehicles using TOPSIS MCDM Method", REST Journal on Advances in Mechanical Engineering, 1(2), (2022):19-27.
- [27]. Si, Sheng-Li, Xiao-Yue You, Hu-Chen Liu, and Ping Zhang. "DEMATEL technique: A systematic review of the state-of-the-art literature on methodologies and applications." Mathematical Problems in Engineering 2018 (2018).
- [28]. Yazdi, Mohammad, Faisal Khan, RouzbehAbbassi, and RiszaRusli. "Improved DEMATEL methodology for effective safety management decision-making." Safety science 127 (2020): 104705.
- [29]. Zhang, Weiquan, and Yong Deng. "Combining conflicting evidence using the DEMATEL method." Soft computing 23, no. 17 (2019): 8207-8216.
- [30]. Lee, Hsuan-Shih, Gwo-HshiungTzeng, WeichungYeih, Yu-Jie Wang, and Shing-Chih Yang. "Revised DEMATEL: resolving the infeasibility of DEMATEL." Applied Mathematical Modelling 37, no. 10-11 (2013): 6746-6757.

Nayeemuddin, et. al. "Analysis of a Fire Retardant Glass Fiber Reinforced Epoxy Composites by Using MCDM DEMETAL Method". *IOSR Journal of Mechanical and Civil Engineering* (*IOSR-JMCE*), 20(1), 2023, pp. 01-10.
