# Response Analysis of Isotropic and Anisotropic Magnetorheological Elastomer

Bharat Bhagwat Waghode<sup>1</sup>, Prof. (Dr.) Netra Pal Singh<sup>2</sup>

<sup>1(</sup>Research Scholar, Oriental University, Indore, Madhya Pradesh, India) <sup>2(</sup>Professor Oriental University, Indore, Madhya Pradesh, India)

### Abstract :

The purpose of this paper is to research the response of isotropic and anisotropic Magnetorheological Elastomer (MRE) with 15 and 30 percent of iron particles comprising in matrix of MRE with respect to transmissibility and percentage of vibration absorption. Fabrication and experimental investigation were carried out to study the response of MREs with respect to transmissibility and percentage of vibration absorption by using fast fourier transform (FFT). To ensure the validation of experimental result different readings were taken to compare characteristics in different loading conditions. Result obtained from the experimental analysis of samples of isotropic and anisotropic MREs with with 15 and 30 percent of iron particles were compared. Result show that best performance of vibration control and transmissibility were obtained with fabrication of anisotropic and isotropic MRE with 30 gm iron particle behind that anisotropic and isotropic MRE with 15 gm iron particle have good results of vibration control.

Keywords : Smart material, Magnetorheological elastomer, Transmissibility, Vibration absorption.

 Date of Submission: 10-04-2021
 Date of Acceptance: 26-04-2021

### I. Introduction

Magneto Rheological Elastomers (MRE) have been the topic of extreme study throughout the previous hardly any decades. They show novel properties or are possible materials for the new-age devices. These elastomers are new engineering materials remembered for the class of dynamic objects. Its mechanical property can be limited by an exterior magnetic field<sup>3</sup>. They can be used in transduction and the other way around. These two significant properties of magneto rheological (MR) elastomers provide ascent to numerous possible purposes as actuators, transducers, automobile deferment systems, clutches, breaks, vibration isolators, and constraints. This is comparable to the conduct of an MR liquid system or an electro rheological (ER) system<sup>1,2</sup>.

Another smart material, Magneto-rheological (MR) elastomer, guarantees an answer for conquering these difficulties by building up a versatile base isolator. magneto- rheological elastomer comprises of common or synthetic rubber matrix mix together by micron measured (ordinarily 10 to 15 microns) ferromagnetic particles<sup>4,6</sup>. Comparative as MRFs, MREs have a magnetic field-responsive shear module or moisture that can be limited by an attractive external field. below the attractive field, the material changes as of the rubber-like possessions into strong material. Following eliminating the magnetic field, it recovers its unique circumstances as a polymer. Outstandingly, this procedure is the moment, reversible or repeatable. Because of these highlights, Magneto Rheological Elastomers has gotten a lot of consideration regarding be utilized that include advancement of vibration isolators and vibration safeguards<sup>8</sup>.

The formation of MRE explains that while a magnetic ground is functional the ferromagnetic atoms organize into chains corresponding to the magnetic field rows, sequences would be linked or part of framing chains.<sup>7</sup>.

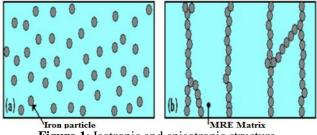


Figure 1: Isotropic and anisotropic structure

In given research work fabrication of isotropic and anisotropic MRE were carried out with 15 and 30 percent of iron particles and studied all fabricated samples with respect to transmissibility and percentage of vibration absorption by using fast fourier transform (FFT) analysis.

# II. Fabrication of Isotropic and Anisotropic MRE's

The anisotropic MRE is a kind of pre-structured magnetic elastomer. During the curing process, an external magnetic field is applied to the mixture of elastomer matrix and magnetic particles[9]. The isotropic MR elastomer is a kind of unstructured magnetic elastomers<sup>10,12</sup>. During the curing, No external magnetic field was applied on the mixture. MRE is a matrix of elastomer comprising ferromagnetic particles in it and cured in presence of magnetic field or absence of magnetic field depends on its type<sup>13</sup>.

Elastomer used for MRE is Slygard 184 available in type A (liquid reagent) and type B (curing reagent).

Magnetic field were applied with the helped of permanent magnets at the time of curing process of anisotropic MREs. Curing time for all samples were set 48 hours.

			Content (by weight in gm.)			Total	Total weight		
Sample	SampleType	Samples	Liquid Si	Curing	Si	Iron	Curing	weight of	after curing
			Rubber	agent	oil	particle	time in	sample	
							Hrs.		
1	Isotropic MRE	1	100	10	10	15	48	135	240
2	Anisotropic MRE	Same 2							
3	Isotropic MRE	3	100	10	25	30	48	165	260
4	Anisotropic MRE	Sample-4							

**Table 1**: Fabrication of magneto-rheological elastomers





Figure 3: Sample 3 and 4



Figure 4: Curing of MRE under magnetic field.

# **III. Experimental Set Up**

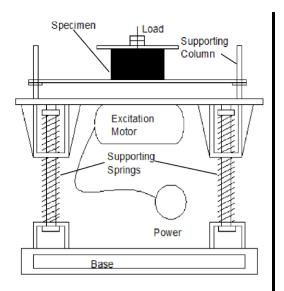


Figure 5: Experimental Set up



Figure 6: Actual Experimental Set up

### **Construction and Testing**

The experimental set up consist of portable dead channel FFT, vibration table, laptop and two accelerometers (one placed near or on the vibration exciter and other on top on mass pan). The MR elastomer was used in this study has  $50 \times 50 \times 40$  (lbh) mm in dimension. Also it requires fixture for testing containing two steel plates for resting the sample in between them by nut and bolt. For this, the test set-up used were shown in below figure 5 and 6.

Prior to the start of the experiment the whole set up were mounted on vibration table with connection of FFT and was ran for 10 min meant to get condition of resonance. The MR elastomer with connecting assembly was clamped to the vibration table shown in figure 5 and 6. The vibration table was actuated by FFT that converted the rotary motion of the motor shaft into linear to and fro motion.

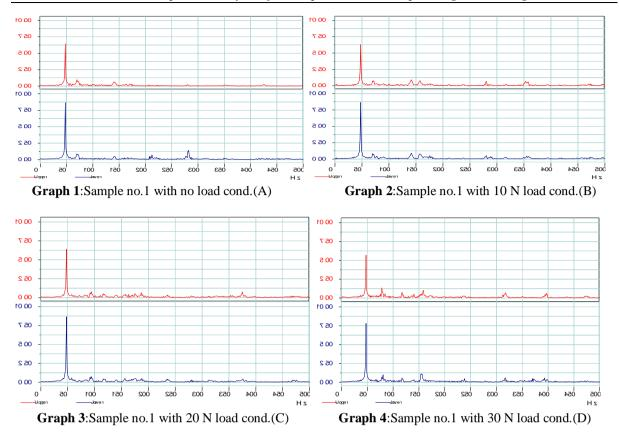
The elastomer was tested with zero load, 10N, 20N and 30N load. The force experienced in the MR elastomer and connecting assembly, were sensed by upper accelerometer fixed at the top of the set-up and lower accelerometer placed near or on the vibration exciter as shown in figure. The test was performed with all the samples of isotropic and anisotropic MRE with zero loads, 10N, 20N and 30N load respectively.

# **IV. Result Table And Graphs**

1) Sample No.1 (Natural Frequency – 48.3Hz)

Table 2: Result of sample no.1							
	Isotropic with 15gm Iron Particle						
	Readings		Transmissibility	Percentage			
	Position	Amplitude	Ratio	%			
Α	No Lo	bad					
1	upper	7.13					
2	lower	9.58	0.744	25.574			
В	Load 10N						
1	upper	6.89	0.731	26.935			
2	lower	9.43	0.751				
С	Load 20N						
1	upper	6.78	0.73	27.018			
2	lower	9.29	0.75	27.018			
D	Load 30N						
1	upper	6.28	0.724	27.566			
2	lower	8.67	0.724	27.500			

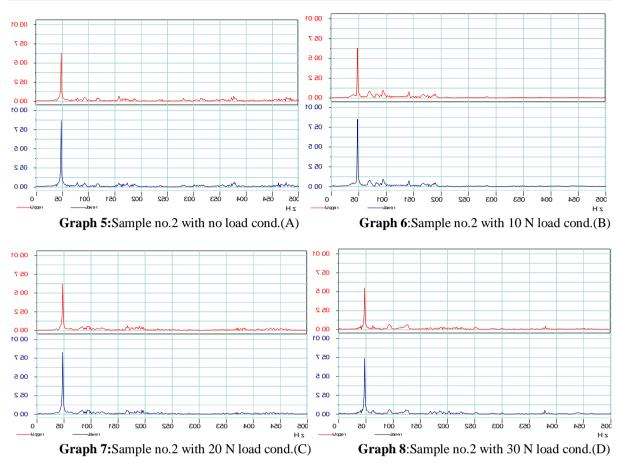
DOI: 10.9790/1684-1802034552



Response Analysis of Isotropic and Anisotropic Magnetorheological Elastomer

2) Sample No. 2 (Natural Frequency – 48.3Hz)

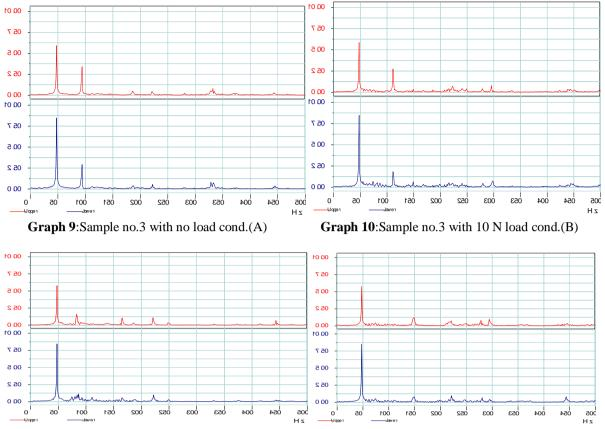
Table 3: Result of sample no. 2           Anisotropic with 15gm Iron Particle							
	Readings	Amson opi	Transmissibility	Percentage			
	Position Amplitude		Ratio	%			
Α	No Load						
1	upper	6.91	0.723	27.110			
2	lower	9.48	0.725				
В	Load 10N						
1	upper	6.89	0.731	26.858			
2	lower	9.42	0.751				
С	Load 20N						
1	upper	6.66	0.739	26.082			
2	lower	9.01	0.739	20.082			
D	Load 30N						
1	upper	6.01	0.74	25.985			
2	lower	8.12	0.74	23.903			



3) Sample No.3 (Natural Frequency – 48.3Hz)

Table 4: Result of sample no. 3         Isotropic with 30gm Iron Particle							
	Readings		Transmissibility	Percentage			
	Position Amplitude		Ratio	%			
Α	No Load						
1	upper	6.48	0.653	29.489			
2	lower	9.19	0.000	27.409			
В	Load 10N						
1	upper	6.41	0.69	30.927			
2	lower	9.28	0.09				
С	Load 20N						
1	upper	6.39	0.686	31.364			
2	lower	9.31	0.000	51.504			
D	Load 30N						
1	upper	6.32	0.674	32.623			
2	lower	9.38	0.074	52.025			

-	Table 4:	Result	of sam	ple no.	3

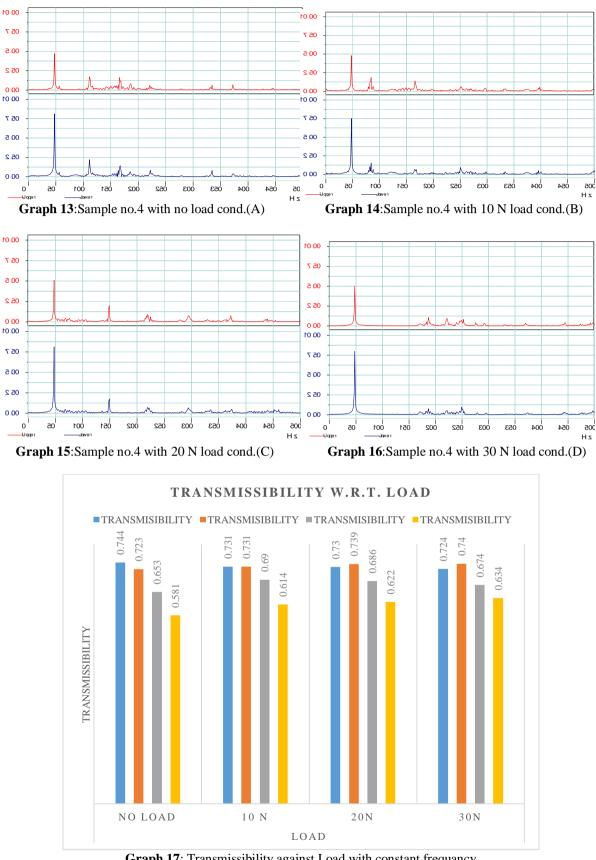


Response Analysis of Isotropic and Anisotropic Magnetorheological Elastomer

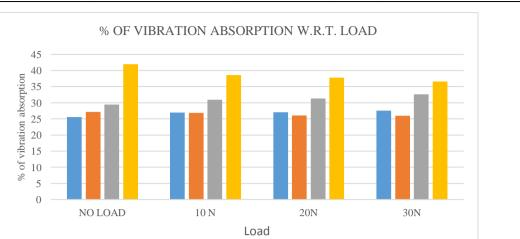
Graph 11:Sample no.3 with 20 N load cond.(C)4) Sample No.4 (Natural Frequency – 48.3Hz)

**Graph 12:**Sample no.3 with 30 N load cond.(D)

Table 5: Result of sample no. 4							
Anisotropic with 30gm Iron Particle							
	Readings		Transmissibility	Percentage			
	Position Amplitu		Ratio(Lower/Upper)	%			
Α	No Load						
1	upper	5.26	0.581	41.943			
2	lower	9.06	0.381	41.943			
В	Load 10N						
1	upper	5.12	0.614	38.609			
2	lower	8.34	0.014				
С	Load 20N						
1	upper	5.55	0.622	37.780			
2	lower	8.92	0.022	57.780			
D	Load 30N						
1	upper	5.57	0.634 36.633				
2	lower	8.79	0.034	50.055			



Response Analysis of Isotropic and Anisotropic Magnetorheological Elastomer



ANISOTROPIC MRE WITH 15GM OF I.P.

ANISOTROPIC MRE WITH 30GM OF I.P.

Graph 18: Percentage of Vibration Absorption against Load with constant frequency

ISOTROPIC MRE WITH 15GM OF I.P.ISOTROPIC MRE WITH 30GM OF I.P.

As seen from different graphs anisotropic MRE with 30gm of iron particle shown good percentage of vibration absorption as well as good transmissibility characteristics. At no load condition it shown 41.943 percentage of vibration absorption with 0.581 transmissibility which would shown the better performance of that sample among rest of samples.

### V. Conclusion

As when the MR elastomer were tested without magnetic field under zero load, 10N load, 20N load and 30N load respectively reduced the amplitude of vibration at same frequency also transmissibility and percentage of vibration absorption increases with increases the load. And as when the MR damper were tested with magnetic field under zero load, 10N load, 20N load and 30N load respectively transmissibility and percentage of vibration absorption decreases with increases the load.

The best results of percentage of vibration control were obtained with fabrication of anisotropic and isotropic MRE with 30 gm iron particle behind that anisotropic and isotropic MRE with 15 gm iron particle had good results of vibration control. It observed that when we increases the percentages of iron particle in same MRE sample from normal limit transmissibility and percentage of vibration absorption decreases.

#### **References :**

- L. M. P.Pineda, I. A. P.Martinez, L. M. L.Sanchez, O. M.Romero, and J. P. C, Emmanuel S.-C. and A. E.-Z. "Experimental Investigation of the Magnetorheological Behavior of PDMS Elastomers Reinforced with Iron Micro-Nanoparticles" Polymers, Vol.9, 696, 2017.
- [2]. N Zerrouni, S. Aguib, A. Grine, N. Chikh "Numerical Simulations and Experimental Analysis of Magneto-Mechanical Behavior of Anti-Seismic Active Sandwich Structure" Journals of Vibroengineerings, Vol., 21, Issue7, Nov. 2019.
- [3]. K. A. Kalina, P. Metsch, M. Kästner "Microscale Modeling and Simulation of Magnetorheological Elastomers At Finite Strains: A Study on The influence of Mechanical Preloads", IJSS , Vol. 8, pp. 6526-6530.
- [4]. S.H. Kwon, J.H Lee and H. Jin Choi "Magnetic Particle Filled Elastomerics Hybrid Composites and their Magnetorheological Response" Materials 2018, Vol.11, pp.1040, 2018.
- [5]. M. Yu, Z. Xing, X. Zheng, J Ful and S.B. Choi "Experimental Investigation on the Field-Dependent Properties of Magnetorheological Elastomer with Circulars Honeycomb Holes" Vol. 1, Article 34,2015.
- [6]. W H. Li, X Z. Zhang, H Du "Magnetorheological Elastomer and Their Application" META Advances in Elastomers, vol. 8, pp. 357-374. 2018.
- [7]. R.Ahamed, S.B. Choi and M.M. Ferdaus "A State of Arts on Magneto-Rheological Materials and their Potential Application" JIMSS, pp. 145 2018.
- [8]. J. G. P.Córdova, M. Edgar Reyes-Melo, L. M. Palacios-Pineda, I. A. Martínez-Perales<sup>3</sup>, O. M.-Romero<sup>3</sup> and A. E.-Zúñiga<sup>3</sup>, "Fabrications and Characterization of Isotropic & Anisotropic Magnetorheological Elastomers, Based on Silicone Rubber And Carbonyl Iron Microparticles" Polymers vol. 10, pp1343, 2018.
- [9]. A.K. Bastola, E. Ang, M. Paudel, L. Li, "Soft hybrid magnetorheological elastomer: gap bridging between MR fluid and MR elastomer" CSAPA, Vol 20, pp. 259-268, 2019.
- [10]. Ioan Bica, Eugen M. Anitas, Larisa Marina Elisabeth Averis, Seung Hyuk Kwon, Hyoung Jin Choi, "Magnetostrictive and Viscoelastic Characteristics of Polyurethane-Based Magnetorheological Elastomer" JIEC, 2019.
- J. Ciambella, P. Nardinocchi, "Magneto-induced remodelling of fibre-reinforced elastomers" International Journal of Non-Linear Mechanics 117,103230,2019.
- [12]. M. Cvek, M. Kracalik, M. Sedlacik, M. Mrlik, V. Sedlarik, "Reprocessing of injection-molded magnetorheological elastomers based on TPE matrix" Composites Part B 172 pp. 253–261, 2019.
- [13]. M. A. Khanouki, R. Sedaghati , M. Hemmatian, "Experimental characterization and microscale modeling of isotropic and anisotropics magnetorheological elastomers", Composites Part B 176, 107311, 2019.