# Analysis Of Helical Compression Spring For Two Wheeler Automotive Rear Suspension

Harshal Rajurakar<sup>1</sup>, M. C. Swami<sup>2</sup>

<sup>1</sup>(PG student, M. S. Bidve Enineerig college, Latur) <sup>2</sup>(Asst. Professor, M. S. Bidve Enineerig college, Latur)

Abstract: The present work is carried out on modeling, analysis of suspension spring is to replace the existed steel helical spring used in popular two wheeler vehicle. The stress and deflections of the helical spring is going to be reduced by using the new material. The comparative study is carried out between existed spring and new material spring. Static analysis determines the stress and deflections of the helical compression spring in analytical as well as finite element analysis. The structural reliability of the spring must therefore be ensured. So for this purpose the static stress analysis using finite element method has been done in order to find out the detailed stress distribution of the spring. The analytical & finite element analysis carried out by changing cross sectional area of helical spring from circular to rectangular to check its feasibility. Finite element analysis methods (FEA) are the methods of finding approximate solutions to a physical problem defined in a finite region or domain. FEA is a mathematical tool for solving engineering problems. In this the finite element analysis values are compared to the analytical values. A typical two wheeler suspension spring is chosen for study. The modeling of spring is developed on pro/E 5.0 analysis is carried out on Ansys 14.

Kew Words: Helical spring, Finite Element Analysis, New Material, Static Analysis

# I. Introduction

A spring is defined as an elastic body, whose function is to distort when loaded and to recover its original shape when the load is removed. It is an elastic object used to store mechanical energy. Springs are usually made out of spring steel. Small springs can be wound from pre-hardened stock, while larger ones are made from annealed steel and hardened after fabrication. Some non-ferrous metals are also used including phosphor bronze and titanium for parts requiring corrosion resistance and beryllium copper for springs carrying electrical current (because of its low electrical resistance). When a spring is compressed or stretched, the force it exerts is proportional to its change in length.

Helical springs are simple forms of springs, commonly used for the suspension system in wheeled vehicles. Vehicle suspension system is made out of springs that have basic role in power transfer, vehicle motion and driving. Therefore, springs performance optimization plays important role in improvement of car dynamic. The automobile industry tends to improve the comfort of user and reach appropriate balance of comfort riding qualities and economy.

The helical springs are said to be closely coiled when the spring wire is coiled so close that the plane containing each turn is nearly at right angles to the axis of the helix and the wire is subjected to torsion. In other words, in a closely coiled helical spring, the helix angle is very small; it is usually less than 10 degree. The major stresses produced in helical springs are shear stresses due to twisting. The load applied is parallel to or along the axis of the spring. In open coiled helical springs, the spring wire is coiled in such a way that there is a gap between the two consecutive turns, as a result of which the helix angle is large. Helical springs are generally used in two different applications. The first is the role of compression spring which offers resistance to forces moving two components towards each other. Typical applications are car suspension and matters spring. Compression springs typically have their ends end and allowing for easy mounting. The second common use for helical spring is as a tensioning element. Springs used in this role resists forces moving in two objects away from each other. A couple of common tension spring applications include spring scales and automatic door closers.

High-carbon spring steels are the most commonly used of all springs materials. This material is preferred to others because they are least expensive, readily available, easily worked, and most popular. These materials are not satisfactory for high or low temperatures or for shock or impact loading. Also this is the general purpose spring steels and should only be used where life accuracy and deflection are not too important. Vanadium- Chrome steel is an alloy steel which states that it contains one or more elements other than carbon in sufficient propertien to modify or improve substantially and positively some of its useful properties. They are

sufficient proportion to modify or improve substantially and positively some of its useful properties. They are most popular alloy spring for improved stress, fatigue, long endurance life conditions as compared to high carbon steel materials. Both chromium and vanadium increase the harden ability of steel. Important synergistic effects, not yet fully defined, can also occur when combinations are used in place of single elements. This is best suited for impact and shock loading conditions.

Automotive springs have to face very high working stresses. The structural reliability of the spring must therefore be ensured. So for this purpose the static stress analysis using finite element method has been done in order to find out the detailed stress distribution of the spring [2]. To extend life in place of present spring co-axial (series) spring is analyzed. Also factors affecting fatigue life of this compression spring are stated [3].

Alternatively, design can involve selecting a new material having a better combination of characteristics for a specific application; choice of material cannot be made without consideration of necessary manufacturing processes (i.e., forming, welding, etc.), which also rely on material properties. Or, finally, design might mean developing a process for producing a material having better properties [4]. In order to predict probable failure positions in helical compression springs, used in fuel injection system, along the length of the spring at inner side, finite element analyses was carried out, using ABAQUS 6.10[5]. Reduction in weight is a need of automobile industry. Thus the springs are to be designed for higher stresses with small dimensions. This requires critical design of coil springs. This leads to critical material and manufacturing processes. Decarburization that was not a major issue in the past now becomes essential, to have better spring design [6]. Combination of springs with steel and composite material i.e. Glass fiber epoxy resin is to be used in place of conventional spring steel [7]. The vehicle handling becomes very difficult and leads to uncomfortable ride when bouncing is allowed uncontrolled. Hence, the designing of spring in a suspension system is very crucial. The analysis is done by considering bike mass, loads, and no of persons seated on bike. Comparison is done by varying the wire diameter of the coil spring to verify the best dimension for the spring in shock absorber. Modeling and Analysis is done using Pro/ENGINEER and ANSYS respectively [8]. The design and modification of the suspension system and analyzing that could it be replaced one heavy duty spring in the place of double springs [9]. As per reverse engineering is concerned a front suspension system of a automobile is taken and complete drawing/measurement is taken approximately and modeled in CREO design software .Further to analyze the model created it is meshed in ANSYS and analysis of coil spring is done by assignment of materials like structural, stainless and chromium vanadium steel .Overall intention of the thesis is to understand the concepts of reverse engineering, designing and analysis with knowledge of engineering materials by using suspension model [10].

# II. Analytical Design Of Helical Coil Spring

#### Hard Carbon Steel: 1 Nominal Chemical Property:

		Carbon	Manganese(	Mn)	Phosphorus(P)	Sulphur(S)	Silicon(Si)		
		0.48 - 0.85	0.3 - 1.30		$\leq 0.04$	$\leq 0.05$	0.15-0.30		
2 Spec	ifications	:							
Do	-	Upper Outer	dia. =	45m	m				
Di	-	Lower outer of	lia. =	60m	m				
		Height of spri	ing =	240n	nm				
d	-	Dia. of spring	wire =	6mm	1				
		Pitch at start	=	8mm	1				
		Pitch at end	=	16m	m				
		Pitch at quart	er middle =	13m	m				
3 NT	2 Norman and March and a difference of the second second								

#### **3 Nominal Mechanical Properties:**

Young's Modulus -	206000Mpa
Modulus of Rigidity-	85000Mpa
Density	7800 kg/m3
Poisson's ratio -	0.3

## Chrome Vanadium Steel: 1.Nominal Chemical Properties

Carbon	Manganese	Phosphorus	Sulphur	Silicon	Chromium	Other
(c)	(Mn)	(P)	(S)	(Si)	(Cr)	(Ni, Vetc)
0.48 -0.53	0.70 - 0.90	$\leq 0.04$	$\leq 0.04$	0.15 – 0.35	0.8 -1.10	$\leq$ 0.15

2.Nominal Mechanical Properties :								
Young's Modulus	=	207000 Mpa						
Modulus of Rigidity	=	87500 Mpa						
Density	=	7800 kg /m3						
Poisons ratio	=	0.28						

### 3.Design calculations:

i) Spring index C =  $\frac{D}{d}$ ; ii) Wahl's Stress Factor  $K = \frac{4c-1}{4c-4} + \frac{0.615}{c}$ ii) Maximum shear stress,  $\tau = \frac{K \times 8FD}{\pi d3}$ 

### III. Finite Element Analysis For Spring

Finite Element Analysis is carried out by using CAE Software ANSYS Workbench.

Finite Element Analysis mainly consist of the following three stages, namely

1) Preprocessing stage

2) Processing stage

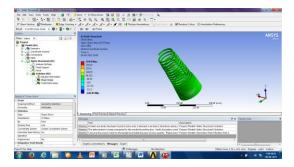
3) Post processing stage

## Steps in Pre-processing stage

The CAD model from Pro-E CAD Software tool has been imported. Mesh the model which is nothing but creation of nodes and elements. The fine mesh model has been used which improves the accuracy of the solution and also provides accurate results at the end. Splitting up into no. of nodes & elements followed by application of loading and boundary conditions.

Hard carbon steel & chrome vanadium steel used for helical spring are analyzed for circular & rectangular c/s for shear stress & deflection at 55N, 65N, 75N, 85N, 95N.

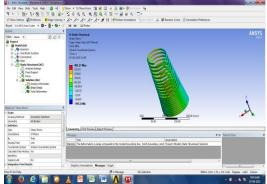
#### 1) FEA for Chrome Vanadium Spring Steel with Rectangular Section for Shear Stress under 55N



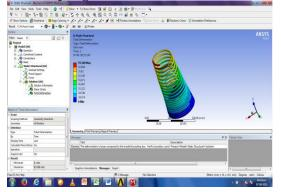
#### 2) FEA for Chrome Vanadium Spring Steel with Rectangular Section for deformation under 55N.

	In full Man Hall						ACC
Pi norma international and a second and a		as Tools Halp 🙆 🛁	Solie + 2/ Store Loops / B and 103	A IN R. Brandert L.			
f far verse (kalan kalan	B 40 11 15-	1. 6 5 m m 12		He an old H (b) 1			
minimum methods and a second an				President desetations - 22 2 con Mill	· A Mandom Lolans V Armotab	on Patherences	
The first is an and a set of the first is an	esult: 0.19 (nuto Sca	a 🛛 🕈 📴 🕈 🚳 🕈	3 30 30 SD Probe				
The rate is a result of the ra	1640		a				
All of the second se	Part Name W	18 31 at	A: Static Structural				
average		10 10 10					
Image: Section of the section of t	Hodel (A4)						
A second	8-, 4 Geometry		Time 1				
Image: Section of the section of t	() - , J, Caordra	An Systems	00-49-2015 20-18				
Image: Section of the sectio	B-, de carrecta	ons		6			
Image: Section of the section of t	Cil state o	transformati / AND					
Provide a series of the series	21 AM	shris Settings					
Image: Section of the section of t	12 Post	ed Support					
Image: Section of the section of t	Store Por	08					
Bernardian	10 . M Set	lation (AS)					
And Andream An		Soution Enternation			Contraction of the second s		
And The Second S		Total Carbonation			and the second s		
and at Sandardine series and a							Z
Note Strateging and a strateging and strateging and strateging and a strateging and a strateging and a			03.5-				
Note Strateging and a strateging and strateging and strateging and a strateging and a strateging and a					and the second se		
Ling         Ling <thlin< th="">         Ling         <thling< th="">         Li</thling<></thlin<>		wton'					-
Database         Data         Data         Data           Weinstructure         Marcine         Marcine         Marcine         Marcine           Weinstructure         Marcine         Marcine         Marcine         Marcine         Marcine           Constructure         Marcine			(A)				
Description         Description <thdescription< th=""> <thdescription< th=""></thdescription<></thdescription<>				1.0		or ya lawaó	
Non-Increase         Monthetic (ASL Interlays) (Registration)           Open to many the second of		48 Bodies		75.04	28.04		
Normalization         Normalinstantinit in instanting in instantin in instantine in instanti			A CONTRACTOR OF A CONTRACTOR OFTA CONTRACTOR O	1			
Date by the control         Image by the control         Image by t				1012			
Conduct Instrume         Temperature         Temperature <thtemperature< th=""></thtemperature<>						9 × Tatala	Date
State         Control         Control <thcontrol< th=""> <thcontrol< th=""> <thcon< td=""><td></td><td></td><td></td><td></td><td></td><td></td><td></td></thcon<></thcontrol<></thcontrol<>							
Secure 1 and the second		7 149					
Tente and a second seco		122					
Listen B Am Denna B All and Ample American Brange Gas m Torrisk		84	Marrine Copying the source much to the	starget face fulled because of poor quality.		art 3 Bodies - Part 3	
Literan NSU ne Graphic Annotation Message Graph en Pf (nr Help Message No Section N		A					
an Pf for Holp 💦 Massagen (voga) an Pf for Holp 😥 J Massagen (No Selection Metric twon, LH, s. etc., etc.). Degrees red is Celular							
			<ul> <li>Quiphics Annotations Messagers</li> </ul>	hand		1.5	N.
	ns F1 fer Help			@ 3 Messages No Selection		Metric Imm. t. N. s. mill. mAl	Degrees red/s Cebkes
		6 100 100		A COLUMN A COLUMN			PMORCE

3) FEA for Chrome Vanadium Spring Steel with Circular Section for Shear Stress under 55N



4) FEA for Chrome Vanadium Spring Steel with Circular Section for deformation under 55N.



### IV. Result

	iv. Kesut							
Sr. No.	Load	Analytica	l Result	ANSYS Result				
	(N)	ShearStress(mpa)	Deflection(mm)	ShearStress(mpa)	Deflection(mm)			
1	55	389.71	90.2	403.34	96.265			
2	65	460.2	106.6	473.11	115.52			
3	75	531	123	545.06	134.77			
4	85	601.8	139.4	614.83	146.32			
5	95	672.6	155.8	686.77	165.58			

Table above shows the ANALYTICAL values & ANSYS values for shear stress & deflection of hard carbon spring steel (circular c/s).

Sr.	Load	Analytic	Analytical Result		ANSYS Result	
No.	(N)	ShearStress(mpa)	Deflection(mm)	ShearStress(mpa)	Deflection(mm)	
1	55	389.71	88	401.17	93.36	
2	65	460.2	96	468.75	100.84	
3	75	531	104	538.52	112.04	
4	85	601.8	136	608.29	141.92	
5	95	672.6	152	682.42	160.59	

Table above shows the ANALYTICAL values & ANSYS values for shear stress & deflection of chrome vanadium spring steel (circular c/s).

Sr. No.	Load	Analytical	Result	ANSYS R	ANSYS Result		
	(N)	ShearStress(mpa) Deflection(mm)		ShearStress(mpa)	Deflection(mm)		
	55	389.71	90.2	436.09	105.65		
	65	460.2	106.6	496.66	120.44		
	75	531	123	581.45	139.46		
	85	601.8	139.4	642.02	150.03		
	95	672.6	155.8	709.86	169.04		

Table above shows the ANALYTICAL values & ANSYS values for shear stress & deflection of hard carbon spring steel (Rectangular c/s).

Sr.	Load	Analytic	al Result	ANSYS Result	ANSYS Result	
No.	(N)	ShearStress(mpa)	Deflection(mm)	ShearStress(mpa)	Deflection(mm)	
1	55	389.71	88	424.9	98.52	
2	65	460.2	96	488.03	106.91	
3	75	531	104	570.59	119.48	
4	85	601.8	136	633.72	146.73	
5	95	672.6	152	704.13	163.5	

Table above shows the ANALYTICAL values & ANSYS values for shear stress & deflection of chrome vanadium spring steel (Rectangular c/s).

#### V. Conclusion

The helical coil spring of hard carbon steel & chrome vanadium spring steel for circular & rectangular cross sections are studied using FEA analysis. The shear stress & deflection values are obtained. The values of shear stress & deflection of hard carbon steel & chrome vanadium spring steel for circular cross sections as well as rectangular cross sections are compared. The FEA results proves that even though the stresses are almost equal, but the deflection of suspension spring is more when comparative to the hard carbon steel and it will works efficiently with less maintenance.

The above result shows that the Chrome Vanadium is best replacement of hard carbon steel. The cost of Chrome vanadium steel material is cheaper in India and international markets compare to hard carbon steel.

As a consequence, the research also efforts on changing the cross section of helical compression spring from circular to rectangular. But the structural reliability of helical compression spring ensured for circular cross section.

#### References

- [1]. Ashby, M. F., Materials Selection In Mechanical Design, (2nd Edition, Butterworth-Heinemann,)Woburn, UK, 2002.
- [2]. "Finite Element Analysis Of Helical Coil Compression Spring For Three Wheeler Automotive Mulla1, Sunil J. Kadam2, Vaibhav S. Kengar3 (Ijmie) Issn No. 2231 –6477, Vol-2, Iss-3, 2012.
- [3]. Art Of Fatigue Analysis Of Helical Compression Spring Used In Two-Wheeler Horn International Journal Of Mechanical Engineering And Technology (IJMET), ISSN 0976 – 6340(Print), ISSN 0976 – 6359(Online) Volume 4, Issue 2, March - April (2013) © IAEME.
- [4]. Chapter 22 / Materials Selection And Design Considerations.
- [5]. Investigation Of Probable Failure Position In Helical Compression Springs Used In Fuel Injection System Of Diesel Engines", Brita Pyttel,K K Ray2, Isabell Brunner3, Abhishek Tiwari4, S. A. Kaoua5.
- [6]. Design Of Helical Coil Compression Spring" A Review P.S.Valsange / International Journal Of Engineering Research And Applications (Ijera) Issn: 2248 -9622 Www.Ijera.Com Vol. 2, Issue 6, November - December 2012, Pp. 513 -522.
- [7]. "Review On Development And Analysis Of Helical Spring With Combination Of Conventional And Composite Materials ",International Journal Of Engineering Research And General Science Volume 3, Issue 2, March - April, 2015 ISSN 2091-2730.
- [8]. "Design And Analysis Of Two Wheeler Shock Absorber Coil Spring", Prince Jerome Christopher J1, Pavendhanr.2 International Conference On Advances In Engineering And Management (ICAEM) Organized By Revo Technologies And Enterprises.
- [9]. Modification Of A Two Wheeler Suspension System Using Fea", Koneti. Manikanta Int. Journal Of Engineering Research And Applications Www.Ijera.Com ISSN : 2248 -9622, Vol. 4, Issue 11(Version -4), November 2014, Pp.91-94.
- [10]. "Reverse Engineering Of Helical Coil Compression Spring In Creo & Ansys", International Journal Of Advanced Technology In Engineering And Science Www.Ijates.Com Volume No.02, Issue No. 1, November 2014 ISSN (Online): 2348–7550.