Chemical and Phytochemical Profile of Some Uncommon Green Leafy Vegetables Consumed In South West, Nigeria

^{*}Oduse Kayode A., Idowu Micheal A. and Adegbite Adefolawe A.

Department of Food Science and Technology. Federal University of Agriculture Abeokuta. PMB 2240, Abeokuta, Nigeria.

Abstract: Green Leafy Vegetables (GLV) plays a vital role in the food culture of Nigerians and Africans as a whole. In this study, eleven green leafy vegetables not commonly consumed from south west Nigeria were analysed for proximate composition, mineral compositions and phytochemicals composition (Tannins, flavonoids and alkaloids). The green leafy vegetables analysed with corresponding local names were Launea taraxacifolia "Yanrin", Struchium sparaganophora "Ewuro Odo", Cnidoscolus aconitifolina "Iyan Ipaja", Vernonia amygdalina "Ewuro", Solanum nigrum "Odu", Crassocephalum crepidioides "Ebolo", Ocimum gratissimum "Efirin", Manihot esculenta "Ewe ege", Colocassia esulenta "Ewe koko", Cerathoteca sesamoides "Ekuku" and Bidens pinnata "Abere oloko". There was a significant difference (P<0.05) among the samples in chemical and phytochemical composition. The percentage moisture, protein, ether extract, ash, crude fibre, and carbohydrate content range from 78.60 to 88.47%, 1.76 to 3.36%, 0.20 to 2.93%, 1.73 to 4.43%, 2.56 to 3.73% and 2.93 to 12.33% respectively. The calcium, Iron, magnesium and phosphate also range from 87.67 to 187.33mg/kg, 2.50 to 7.50mg/kg, 2.33 to 5.23mg/kg and 33.66 to 115.67mg/kg respectively. The phytochemicals determined are: Tannin, total alkaloid and flavonoid with values 8.33 to 39.00mg/kg, 6.50 to 13.83mg/kg and 12.53 to 35.33mg/kg respectively. The data suggests that the eleven leafy vegetables analysed have both nutritional and phytochemical potentials.

Keywords: *Leafy vegetables, phytochemicals, chemical, composition, Nigeria.*

I. Introduction

In Nigeria, vegetables are mostly consumed as part of a meal rather than as a whole meal. These herbaceous plants have different tastes and characteristics ranging from soft to hard, tasteless, aromatic and bitterness [1]. Green leafy vegetables play a very important role in the food culture of Africans [2].

The composition of nutritients is different in various leafy vegetables and these are due to difference in climate, soil, postharvest handling and the use of fertilizer [3, 4]. A previous study by Okafor reported that vegetables are not only cheap sources of nutrients but are also common sources [5].

Fruits and vegetables are the greatest sources of phytochemicals and facts have emerged that some antinutritional content of these vegetables have potentials in reducing some diseases in man [6, 7]. Some of these diseases include high blood pressure, heart attack, stroke and other cardiovascular diseases [7]. These antinutrients or phytochemicals carry out their healing activities by combining with vitamins or with other nutrients [8]. Information is however scanty on the nutritional and phytochemical contents of these leafy vegetables. Hence, there is need to discover the potential of our local vegetables in relation to the provision of basic nutrients and phytochemicals, as this will help provide vital data for food processors, nutritionist, dieticians, as well as the consumers for the selection of these green leafy vegetables beyond south west of Nigeria.

So, this work focuses on making a profile of the chemical and phytochemical composition of the selected Green Leafy Vegetables uncommonly consumed in South West Nigeria with the aim of increasing the nutritional awareness of these vegetables.

2.1 Materials

II. Materials And Methods

Eleven fresh Green Leafy vegetables were procured from different local markets in and around south west of Nigeria. They were identified at the College of Plant Science, Federal University of Agriculture Abeokuta. Nigeria (Table 1).

2.2 Sample Preparation

The Green leafy vegetables (GLV) were inspected for unwanted materials such as stones and pebbles. Then properly washed before proceeding to the individual analysis.

Scientific Name	Local name (Yoruba)
Launea taraxacifolia	"Yanrin"
Struchium sparaganophora	"Ewuro-odo"
Cnidoscolus aconitifolina	"Iyana-Ipaja"
Vernonia amygdalina	"Ewuro"
Solanum nigrum	"Odu"
Crassocephalum crepidioides	"Ebolo"
Ocimum gratissimum	"Efirin"
Manihot esculenta	"Ewe ege"
Colocassia esulenta	"Ewe koko"
Cerathoteca sesamoides	"Ekuku"
Bidens pinnata	"Abere oloko"

Chemical and Phytochemical Profile of Some Uncommon Green Leafy Vegetables Consumed

2.3. Determination of Chemical Composition

The percentage moisture, protein, ether extract, Ash and Crude fibre content were analysed according to the method of AOAC 2006 [9]. While the percentage carbohydrate was estimated by difference.

% Carbohydrate = 100-(%M.C + % E. extract + % crude fiber + % protein + % Ash).....(1)

The minerals: calcium, iron, magnesium and phosphorous were analysed by Atomic Absorption Spectrophotometer (AAS) Buck 211 Model USA using the method described by AOAC 2006 [9]. Each element (calcium, iron, magnesium and phosphorous) were then calculated as follows;

 $Conc. (mg/100g) = \frac{standard concentration x sample absorbance x 100}{standard absorbance x weight of sample}$ (2)

2.4 Phytochemical Determination

The tannin, total alkaloid and flavonoid were determined using the method described by AOAC 2006 [9].

2.5 Statistical Analysis

Triplicate determination of each analyses were made and means calculated. Analysis of variance (ANOVA) was conducted to determine significant difference, while means were separated using Duncan Multiple Range Test (DMRT).

III. Results

The data generated for the proximate, mineral and phytochemical composition of the uncommonly consumed green leafy vegetables in South west Nigeria is presented on (Table 2, 3 and 4). *Solanum nigrum* had the highest moisture content of 88.47%, while *Vernonia amygdalina* had the lowest moisture content (78.6%) (Fig. 1). The protein content range from 1.76 to 3.36% (Table 2, Fig. 2). Ether extract was highest in *Ocimum gratissimum* (2.93%). This value differs widely from the ether extract content of other leafy vegetables with values ranging from 0.20 to 0.50%. Ash content of the leafy vegetables was highest in *Solanum nigrum* (4.43%) and this is about two folds of the other leafy vegetables (Table 2). *Vernonia amygdalina* and *Launea taraxacifolia* had the highest crude fibre and carbohydrate content of 3.60% and 12.33% respectively, while *Solanum nigrum* had both the least content of crude fibre and carbohydrate content of 2.56% and 2.93%

Table	2.0 Mean va	lues of the Prox	cimate compositio	n of leafy	vegetables and	alysed
Samples 1	Moisture %	Protein %	E. Extract %	Ash%	C. fibre %	Carbohydrate %
L. taraxacifolia	79.77 ⁱ	3.36 ^a	0.30 ^e	1.90 ^f	3.56 ^b	11.43 ^b
S. sparaganophora	81.30 ^h	2.36 ^g	0.46^{bc}	2.20^{d}	2.90^{f}	10.77 ^c
C. aconitifolina	87.47 ^b	2.96 ^c	0.20^{f}	1.73 ^g	3.03 ^e	4.60^{g}
V. amygdalina	78.60 ^j	2.66 ^e	0.50^{b}	2.23 ^d	3.60^{b}	12.33 ^a
S. nigrum	88.47^{a}	3.10 ^b	0.50^{b}	4.43 ^a	2.56 ^g	2.93 ⁱ
C. crepidioides	86.70°	1.76 ^h	0.40^{d}	2.03 ^e	3.03 ^e	6.10^{f}
O. gratissimum	83.87 ^f	2.53 ^f	2.93 ^a	2.23 ^d	3.40 ^c	7.93 ^e

Chemie	cal and Phyto	chemical Profi	ile of Some Unco	ommon Green	Leafy Vegeta	ables Consumed
M. esculenta	84.57 ^e	2.83 ^d	0.40^{d}	2.27 ^d	3.73 ^a	6.20^{f}
C. esulenta	80.13 ⁱ	2.67^{e}	0.23 ^f	2.77°	3.30^{d}	10.90°
C. sesamoides	82.83 ^g	2.33 ^g	0.43 ^{cd}	2.07^{e}	2.93 ^{ef}	9.40^{d}
B. pinnata	85.53 ^d	2.57^{f}	$0.30^{\rm e}$	2.90^{b}	3.27 ^d	4.37 ^g

Sample means followed by the same letters in the vertical line are not significantly different at P < 0.05

Table 3.0. Mean values of the mineral composition of leafy vegetables analysed					
Samples	Ca^{2+} (mg/kg)	Fe ²⁺ (mg/kg)	mg $^{2+}$ (mg/kg)	$PO_4^{2-}(mg/kg)$	
L. taraxacifolia	120.70 ^h	5.26 ^t	3.40 ^g	75.66 ^c	
S. sparaganophora	98.00^{i}	7.03 ^b	2.63 ⁱ	62.00^{f}	
C. aconitifolina	145.30 ^e	3.80 ^h	4.10°	49.33 ^g	
V. amygdalina	86.67 ^k	5.66 ^e	2.66^{i}	33.66 ^k	
S. nigrum	$129.30^{\rm f}$	7.50^{a}	3.23 ^h	64.33 ^e	
C. crepidioides	121.30 ^g	6.06^{d}	2.33 ^j	34.66 ^j	
O. gratissimum	89.33 ^j	4.20^{g}	3.90 ^e	43.33 ⁱ	
M. esculenta	149.33 ^d	2.50^{i}	3.60^{f}	86.00 ^b	
C. esulenta	159.33 ^b	6.63 ^c	5.23 ^a	69.00^{d}	
C. sesamoides	187.33 ^a	5.23^{f}	4.23 ^b	115.67 ^a	
B. pinnata	151.67 ^c	7.13 ^b	4.00 ^d	47.00 ^h	

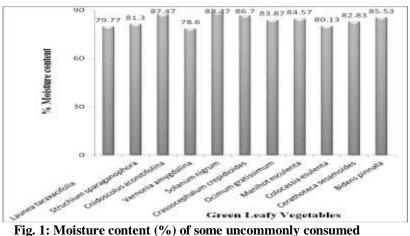
Sample means followed by the same letters in the vertical line are not significantly different at P<0.05

Table 4.0. Mean values of the phytochemical composition of leafy vegetables analysed

Table 4.0. Weah values of the phytochemical composition of leafy vegetables analysed						
Samples	Tannins (mg/kg)	Alkaloids (mg/kg)	Flavonoids (mg/kg)			
L. taraxacifolia	11.00 ^{ig}	9.06 ¹	22.06 ^g			
S. sparaganophora	11.00^{fg}	13.00 ^b	21.03 ^h			
C. aconitifolina	18.00^{b}	13.83 ^a	12.53^{k}			
V. amygdalina	13.50 ^e	10.23 ^d	26.00 ^c			
S. nigrum	10.50 ^g	$9.10^{\rm f}$	29.00 ^b			
C. crepidioides	39.00 ^a	$6.50^{\rm h}$	25.00^{d}			
O. gratissimum	13.50 ^e	7.13 ^g	13.00 ^j			
M. esculenta	$11.50^{\rm f}$	12.33 ^c	24.67 ^e			
C. esulenta	16.67 ^d	10.13 ^d	16.67 ⁱ			
C. sesamoides	17.83 ^c	10.33 ^d	35.33 ^a			
B. pinnata	8.33 ^h	9.47 ^e	22.33 ^f			

Sample means followed by the same letters in the vertical line are not significantly different at P<0.05

The four minerals tested for were all detectable in each of the green leafy vegetables. Cerathoteca sesamoides had the highest calcium content with 187.33mg/kg and Solanum nigrum had the highest Iron content 7.5mg/kg (Fig .3). Magnesium and phosphate was detected most in Colocassia esulenta (5.23mg/kg) and Cerathoteca sesamoides (115.67mg/kg) respectively, while the same mineral contents was lowest in Crassocephalum crepidioides (2.33mg/kg) and Vernonia amygdalina (33.66mg/kg) (Table 3).



green leafy vegetables in south west Nigeria.

Chemical and Phytochemical Profile of Some Uncommon Green Leafy Vegetables Consumed

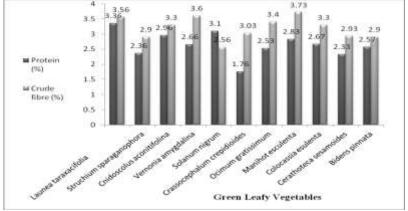


Fig. 2: Protein and Crude fibre content (%) of some uncommonly consumed green leafy vegetables in south west Nigeria.

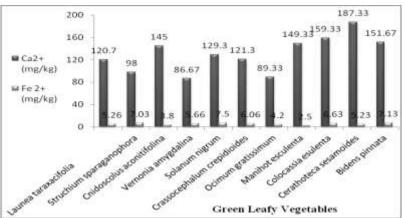
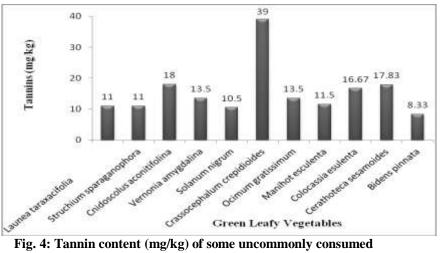


Fig. 3: Calcium Ca²⁺and Iron Fe²⁺ content (mg/kg) of some uncommonly consumed green leafy vegetables in south west Nigeria.

The three phytochemicals tested for were tannins, alkaloids and flavonoids. Overall, flavonoids appeared to be in greater quantity in each of the leafy vegetables sampled when compared to tannins and alkaloids (Table 4). *Crassocephalum crepidioides* (39mg/kg) (Fig. 4), *Cnidoscolus aconitifolina* (13.83mg/kg) and *Cerathoteca sesamoides* (35.33mg/kg) have the highest content of tannin, alkaloids and flavonoids respectively. Meanwhile, *Bidens pinnata* (8.33mg/kg) (Fig. 4), *Crassocephalum crepidioides* (6.50mg/kg) and *Cnidoscolus aconitifolina* (12.53 mg/kg) all have the least content of tannin, alkaloids and flavonoids respectively (Table 4). All the green leafy vegetables analysed are significantly different (p<0.05) across each chemical and phytochemical compositions (Table 2, 3 and 4).



green leafy vegetables in south west Nigeria.

IV. Discussion

Generally, the vegetables have high moisture content (Table 2) ranging from 88.47% *Solanium nigrum* (Odu) to 78.60% for *Vernonia amygdalina* (Ewuro). This corresponds to the report that water is the most abundant component in all vegetables [10]. *Launea taraxacifolia* "Yanrin" had the highest protein content 3.36% while *Crassocephalum crepidioides* "Ebolo" had the lowest protein content 1.76%.

All the vegetable samples have a low fat content. The ether extracts ranges from 0.56% for *Vernonia amygdalina* (Ewuro) to 0.20% for *Cnidoscolus aconitifolina* "Iyana Ipaja". The ash content ranged from 4.43 to 1.73% for *S. nigrum* and *C. aconitifolina* respectively. The high fibre content of vegetables has been shown to be essential in enhancing gastrointestinal functions, prevents constipation and prevents intake of excess starchy food [2,4]. All the vegetables have high fibre component from 3.73% for *Manihot esculenta* "ewe ege" to 2.56% for *Solanum nigrum* "Odu". The carbohydrate contents ranged from 12.33% *Vernonia amygdalina* "Ewuro" to 2.93% in *Solanum nigrum* "Odu".

All the vegetable samples were high in calcium (Table 3) with *Cerathoteca sesamoides* having the highest calcium content (187.33mg/kg) and *Vernonia amygdalina* "Ewuro" had the lowest calcium content (88.67mg/kg). There was a significant difference (P<0.05) in the calcium content among the eleven samples analysed. Calcium is a major factor for sustaining strong bones and plays a part in muscle contraction and relaxation, blood clotting, synaptic transmission and absorption of vitamin B₁₂ [2,12]. For Fe⁺⁺, (iron), not all the vegetables were high in iron, *Solanum nigrum* "Odu" had highest with 7.5mg/kg to *Manihot esculenta* "ewe ege" (2.50mg/kg). This shows that these samples contain iron needed in haemoglobin formation [4,11]. Green leafy vegetables are recommended for anemic convalescence. Magnesium contents ranged from 2.33kg/mg for *Crassocephalum crepidioides* "Ebolo" to 5.23mg/kg for *Colocassia esulenta* "ewe koko". Magnesium is good for human health as it is known to reduce blood pressure [4,11].

Tannin contents of all the vegetable samples were significantly different at (P<0.05) from each other. *Crassocephalum crepidioides* "Ebolo" had highest value for tannin 39.00mg/kg. With the exception of tea, long term and/or excessive use of herbs containing high concentration of tannins is not recommended [4]. A correlation has been made between oesophageal or nasal cancer in humans and regular consumption of certain herbs with high tannin concentrations [2,7,12]. However, consumption of vegetables with moderate concentration of tannin is good for human health [2,12]. Total alkaloid was highest in *Cnidoscolus aconitifolina* "Iyana Ipaja" 13.83mg/kg while *Crassocephalum crepidioides* "Ebolo" the lowest concentration of Alkaloid with 6.50mg/kg (Table 4). Generally, alkaloids have specific effects on the central nervous system (for example, caffeine), especially on the synapses (the gaps between nerve cells) in the conduits of the nervous system. The universal solubility of alkaloids in lipids is pertinent in this type of exploits [12]. Table 4 also shows that *Cerathoteca sesamoides* "Ekuku" is rich in flavonoid.

The green leafy vegetables were significantly different (p<0.05) in their chemical and phytochemical compositions.

V. Conclusion

Overall, the result shows that the vegetable samples analysed are good sources of both essential nutrients and phytochemicals. However, it is recommended that further work could be carried out to ascertain the effect of blanching on the nutritional and phytochemical composition of these vegetable samples at various temperatures and time. Since, in south west Nigeria, vegetable are mostly consumed blanched or cooked.

References

- [1] O.A. Edema, Production of some common vegetables. (Horticultural Research Institute Ibadan, 1987).
- J.K. Mensah, R.I. Okoli and J.O. Obaju-Obodo, Phytochemical, medicinal and nutritional properties of some green leafy vegetables. Afr. J. Biotechnol. 2512 (12): 2008, 758.
- [3] N.A. Mnzava, Comparing nutritional values of exotic and indigenous vegetables. In: Processing of a workshop on indigenous vegetable. Limbe Cameroon, January 1997. R.R. Schippers, L. Budd, (eds) (Chattam. U.K; NRI/IPGR/CPRO workshop, 1997).
- [4] A.O. Fasuyi, Nutritional potential of some tropical vegetable leaf meals. Chemical characteristics and functional properties. *Afri. J. Biotechnol.* 5 (1): 2006, 49 53.
- [5] J.C. Okafor, Horticulturally promising indigenous wild plants species of the Nigerian Forest Zone Acts Horticulture. 123: 1983, 165 177.
- [6] M.V.A. Alta and O.A. Adeogun, Nutrient components of some tropical leafy vegetables. J. Food Chem. 53: 1995, 375-379.
- [7] G. Williamson, M.S. Dupont, R.K. Heaney, G. Roger and M.J. Rhodes, Induction of slutathione S transferase activity in hepG2 cells by extracts of fruits and vegetables. J. Food Chem. 2: 1997, 157-160.
- [8] R.H. Liu, Potential synergy of phytochemicals in cancer prevention: mechanism of action. J. Nutr. 134: 2004, 34795-34855.
- [9] AOAC, Association of Official Analytical Chemists. Official method of Analysis (18th edition). (AOAC Intl., USA. 2006).
- [10] P.O. Fayemi, Nigerian Vegetables. (Heins educational book, Ibadan, Nigeria. 1999).
- G.O. Latunde-Dada, Effect of processing on iron level and availability from Nigeria vegetables. J. Sci. Food Agric. 53: 1990, 355-361
- [12] W.M. Lewis, and M.P.F. Elvin-Lewis, "Plants affecting man's Health" Medical botany (John Wiley and sons, 1998).