# "Comparative Study on Inguinodynia in Lichtenstein (Open) Versus Tapp (Laproscopic) Hernioplasty"

Dr. Vishnu R Kumar M.S., Prof Dr. M. Rajasekar M.S.

GMKMCH, Salem.

Corresponding Author: Prof Dr.M.Rajasekar M.S.

## ABSTRACT AIM:

- 1.To compare inguinodynia in Lichtenstein (open ) and TAPP (laparoscopic hernioplasty )
- 2.To evaluate the inguinodynia on the basis of visual analogue scale between the two procedures
- 3. Complications of hernioplasty in open versus laparoscopic and its effect on inguinodynia

#### **METHODOLOGY:**

This prospective study comprised of 50 cases of inguinal hernia which were randomly divided into two groups of 25 each named group A and group B. Group A where Lichtenstein hernioplasty was done and group B patients where TAPP (laparoscopic) hernioplasty was done, detailed history and examination done and recorded. Patients were intraoperatively for time taken for surgery and postoperatively for complications. Pain was measured using the pain visual analog scale. Results were based on inguinodynia in Lichtenstein (open) and TAPP (laparoscopic hernioplasty) and Complications of hernioplasty in open versus laparoscopic and its effect on inguinodynia.

#### **RESULTS:**

On comparing the both groups of patients, statistically in group B there is a significant lesser post operative pain duration, Thus using visual analogue scale, in group B inguinodynia significantly lesser than in group A, P value P value is less than 0.05 when compared with group P thus incidence of postoperative complications was significantly lesser in group P (Lichtenstein)

#### **CONCLUSIONS:**

Inguinodynia is now considered one of the most important complications after a hernia surgery. Hernia being one of the most common surgical diseases there has been a rise in the incidence of inguinodynia. Thus in my study by comparing grading of pain of inguinodynia, postoperative pain duration, the analgesia dosage, duration of hospital stay and various complications we can come to a conclusion that inguinodynia is significantly lesser in laparoscopy (TAPP) when compared to open (Lichtenstein) hernioplasty.

Date of Submission: 20-12-2020 Date of Acceptance: 03-01-2021

.....

## I. Introduction

The meaning of hernia in Greek is bulge or budding and Latin it means rupture or tear. The treatment of hernia has evolved since the beginning of surgical history through different stages through the times of Greek , Romans and Egyptians. As the saying goes the history of hernia surgery is the history of surgery . It is defined as an abnormal protrusion of the part or whole of a viscous through the wall of its containing cavity.

Inguinal hernia repair done electively is one of the most commonly performed surgeries in general surgery. There are many techniques of performing hernioplasty. Post operative pain, patient morbidity, analgesic usage post operative complications and early ambulation of patients are to be considered while selecting a method of performing hernioplasty. Inguinodynia is pain or discomfort after hernioplasty that can last for more than three months . It can present as hypoaesthesia ,neuralgia, paraesthesia,, hyperesthesia limiting physical and social activities . nerve injury during open repairs are very common . Chances of surgical site infection are common in open hernioplasty. These are less common in laparoscopic hernioplasty .Hence by comparing post operative pain, operative time analgesia usage ,post operative complications and patient mobilization we can come to a conclusion that for uncomplicated hernias laparoscopic hernioplasty causes less chances of inguinodynia than open Lichtenstein hernioplasty .

## II. Materials And Methods

#### Aim:

1.To study the operative time in fixing the mesh

2. To compare the postoperative pain and postoperative infection in both groups.

DOI: 10.9790/0853-2001020105 www.iosrjournal.org 1 | Page

## Study design:

Prospective Study

#### Place of study:

**GMKMC** hospital

#### **Study period:**

December 2017 to September 2019

#### **Study population:**

Patients admitted to department of surgery GMKMCH , during study period dec 2017 to sept 2019, satisfying inclusion and exclusion criteria are considered into study.

#### **Inclusion criteria:**

Patients with unilateral hernia

Patients with inguinal hernia, not associated with any complications,

Above 20 years of age

#### **Exclusion criteria:**

Patients with preoperative chronic pain problems

Patients with bilateral hernia, femoral hernia

Patients with complicated hernias like - irreducibility, obstruction, strangulation, incarceration

Patients below 20 years

Patients with recurrent hernia

Patients with psychiatry illness, pregnancy, diabetes mellitus

Patient with associated hydrocele

Patient with bleeding disorders and those patients on anticoagulant treatment.

## III. Methodology:

Written informed consent was obtained.

Patients who satisfy the inclusion and exclusion criteria were divided into two groups

History, clinical examination and routine investigations

In proforma, history, clinical examination are noted.

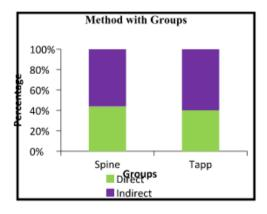
Routine investigations like

25 patients in group A underwent open Lichtenstein's hernioplasty

25 patients underwent TAPP (laparoscopic) hernioplasty

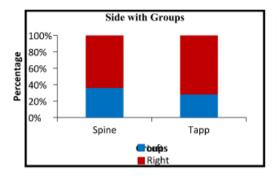
#### IV. Results

#### Incidence of direct and indirect hernia:



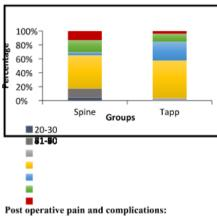
Comparison between type of hernia with Groups								
			Groups		Total			
			Spinal	TAPP	Total			
METHO D	DIRECT	Count	11	10	21			
		%	44.0%	40.0%	42.0%			
	INDIREC T	Count	14	15	29			
		%	56.0%	60.0%	58.0%			
Total		Count	25	25	50			
		%	100.0%	100.0%	100.0%			

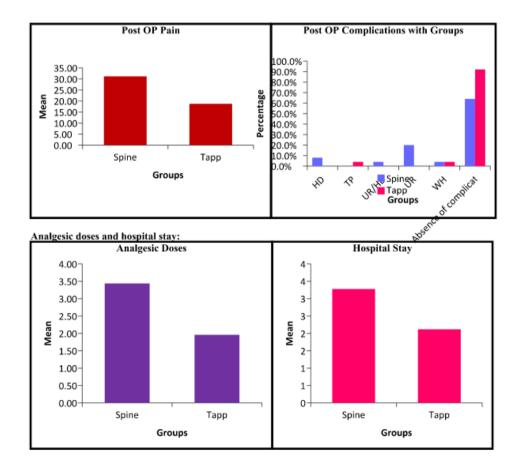
#### Comparison of left and right hernias:



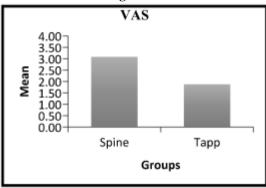
			Groups		Total
			Spinal	TAPP	Totai
SIDE -	LEFT	1Count	a	7	16
		%	36.0%	28.0%	32.0%
	RIGHT	Count	16	18	34
		%	64.0%	72.0%	68.0%
Total		Count	25	25	50
		%	100.0%	100.0%	100.0%

## Operative time of hernia in Lichtenstein and TAPP hernioplasty:





#### Comparison of inguinodynia based on visual analogue scale:



#### V. Discussion

I have conducted a prospective study on 50 patients having Inguinal Hernia. I have divided them into 2 groups. Group A underwent Lichensteins Open Hernioplasty and Group B underwent TAPP(Laparoscopic) Hernioplasty.

The youngest patient in group A is 22 years old and 24 years old in Group B while the oldest patient is 67 years in Group A and 70 years in Group B with a mean age of 40.44 in Group A and in Group B is 48.28.

The number of Indirect Inguinal Hernia in Group A was 14(56%) and Group B was 15(60%). The number of Direct Inguinal Hernia in Group A is 11(44%) and Group B is 10(40%), thus indicating statistically that Indirect Inguinal Hernia is more common than Direct Inguinal Hernia. Indirect Inguinal Hernia was found to be more common between 22-40 years of age and Direct Hernia between 40-70 years of age. As per the study, thus Direct Hernias are more commoner in the older age group and Indirect Hernia in younger age group.

The number of Right sided Inguinal Hernia in Group A is 16(64%) and Group B is 18(72%). The number of Left sided Inguinal Hernia in Group A is 9(36%) and Group B is 7(28%). Thus Right sided Inguinal Hernia are more common than Left according to the study.

On the basis of the operating time in Group A, the time taken for hernioplasty was 20-30 minutes for 1 (4%) patient, 31-40 minutes for 3 patients(12%), 41-50 minutes for 2 patients(8%), 51-60 minutes for 11 patients (44%), 61-70 minutes for 1 patient(4%), 71-80 minutes for 4 patients(16%), 81-90 minutes for 3 patients.

In Group B the time taken for hernioplasty was 51-60 minutes for 14 patients(56%), 61-70 minutes for 7 patients(28%), 71-80 minutes for 3 patients(12%) and 81-90 minutes for 1 patient(4%).

Post operative pain is one of the most common complications due to traction on tissues, tissue handling and infection. They were assessed in both the groups after 12 hours, 24 hours and 48 hours post surgery. In Group A, the incidence of -postoperative pain was more with the mean of 31.20 and in Group B (TAPP) the incidence of postoperative pain was less with a mean of 18.72. The p value was statistically calculated to be 0.006 which indicates that it is highly significant. Hence in our study the persistence of postoperative pain was significantly less in Group B when compared to Group A.

## VI. Conclusions

Inguinodynia is now considered one of the most important complications after a hernia surgery. Hernia being one of the most common surgical diseases there has been a rise in the incidence of inguinodynia . Thus in my study by comparing grading of pain of inguinodynia , postoperative pain duration, the analgesia dosage, duration of hospital stay and various complications we can come to a conclusion that inguinodynia is significantly lesser in laparoscopy ( TAPP ) when compared to open ( Lichtenstein ) hernioplasty

#### **References:**

- [1]. Lichtenstein IL, Shulman AG, Amid PK, Montllor MM (1989) The tension-free hernioplasty. Am J Surg 157(2): 188-193.
- [2]. Kalra A, Tuma F. StatPearls [Internet]. StatPearls Publishing; Treasure Island (FL): Nov 26, 2018. Anatomy, Abdomen and Pelvis, Peritoneum.
- [3]. Perkins FM, Kehlet H (2000) Chronic pain as an outcome of surgery. A review of predictive factors. Anesthesiology 93(4): 1123-1133.
- [4]. Poobalan AS, Bruce J, King PM, Chambers WA, Krukowski ZH, et al. (2001) Chronic pain and quality of life following open inguinal hernia repair. Br J Surg 88(8): 1122-1126.
- [5]. Bay-Nielsen M, Kehlet H, Strand L, Malmstrom J, Andersen FH, Wara P, et al. (2001) Quality assessment of 26,304 herniorrhaphies in Denmark: a prospective nationwide study. Lancet 358(9288): 1124-1128.
- [6]. Erhan Y, Erhan E, Aydede H, Mercan M, Tok D (2008) Chronic pain after Lichtestein and preperitoneal (posterior) hernia repair. Can J Surg 51(5): 383-387.

4 | Page

- [7]. Franneby U, Sandblom G, Nordin P, Nyern O, Gunnarson U (2006) Risk factors for long-term pain after hernia surgery. Ann Surg 244(2): 212-219.
- [8]. Kumar S, Wilson RG, Nixon SJ, Macintyre IM (2002) Chronic pain after laparoscopic and open mesh repair of groin hernia. Br J Surg 89(11): 1476-1479.
- [9]. Poobalan AS, Bruce J, Smith WC, King PM, Krukowski ZH, et al. (2003) A review of chronic pain after inguinal herniorraphy. Clin J Pain 19(1): 48-54.
- [10]. Taghavi K, GenetavP, Mirjalili SA. The pediatric inguinal canal: Systematic review of the embryology and surface anatomy. Clin Anat. 2016 Mar;29(2):204-10
- [11]. Doklamyai P, Agthong S, Chentanez V, Huanmanop T, Amarase C, Surunchupakorn P, Yotnuengnit P. Anatomy of the lateral femoral cutaneous nerve related to inguinal ligament, adjacent bony landmarks, and femoral artery. Clin Anat. 2008 Nov;21(8):769-74
- [12]. Pavlidis TE. Current opinion on laparoscopic repair of inguinal hernia. Epub Sep. 18, 2009. Surg Endosc 2009.
- [13]. Bax T, Sheppard BC, Crass RA. Surgical options in the management of groin hernias. Am Fam Physician 1999;59:893–906.
- [14]. Kouhia ST, Huttunen R, Silvasti SO, et al. Lichtenstein hernioplasty versus totally extraperitoneal laparoscopic hernioplasty
- [15]. Amid PK, Hiatt JR. New understanding of the causes and surgical treatment of postherniorrhaphy inguinodynia and orchalgia. J Am Coll Surg 2007;205:381–5
- [16]. Delikoukos S, Fafoulakis F, Christodoulidis G, et al. Reoperation due to severe late-onset persisting groin pain following anterior inguinal hernia repair with mesh. Hernia 2008;12:593–5.
- [17]. Heise CP, Starlin JR. Mesh inguinodynia: a new clinical syndrome after inguinal herniorrhaphy? J Am Coll Surg 1998;11:514-8.
- [18]. Smink DS, Paquette IM, Finlayson SR. Utilization of laparoscopic and open inguinal hernia repair: a population-based analysis. J Laparoendosc Adv Surg Tech. 2009 Dec 1;19(6):745-8.
- [19]. Snehal, F. Laparoscopic versus Open repair of inguinal hernia. World J Laparosc Surg. 2008;1(1):41-8.
- [20]. Felix E, Harbertson N, Vartanian S. Laparoscopic hernioplasty. Surg Endosc. 1999;13:328-31.
- [21]. Kumar S. Chronic pain after laparoscopic and open mesh repair of groin hernia. Br J Surg. 2002;89(11):1476-9.
- [22]. McIntosh E. Cost-utility analysis of open versus laparoscopic groin hernia repair: results from a multicentre randomized clinical trial. Br J Surg. 2001 May 1;88(5):653-61.
- [23]. Memon MA, Cooper NJ, Memon B, Memon MI, Abrams KR. Meta-analysis of randomized clinical trials comparing open and laparoscopic inguinal hernia repair. Br J Surg. 2003;90(12):1479-92.
- [24]. Bittner R, Schmedt CG, Schwarz J, Kraft K, Leibl BJ. Laparoscopic transperitoneal procedure for routine repair of groin hernia. Br J Surg. 2002;89(8):1062.

Prof Dr.M.Rajasekar M.S, et. al. "Comparative Study on Inguinodynia in Lichtenstein (Open) Versus Tapp (Laproscopic) Hernioplasty." *IOSR Journal of Dental and Medical Sciences (IOSR-JDMS)*, 20(01), 2021, pp. 01-05.