# Harnessing Machine Learning To Combat Cybercrime In India

Kapadwaniwala Azimuddin<sup>1</sup>, Balogun Babatunde<sup>2</sup>, Hashim Ibrahim Bisallah<sup>3</sup>

<sup>2</sup>(Computer Engineering, Obafemi Awolowo University, Nigeria) <sup>3</sup>(Computer Science, Kampala International University, Uganda)

#### Abstract :

Digital technology in India has grown rapidly and brought numerous benefits. However, it has also caused an increase in cybercrime that poses threats to personal, business, and national security. The country's vast online population and expanding digital infrastructure necessitate improved security measures urgently. This study concentrates on utilizing machine learning—an advanced technology—to enhance the prediction and prevention of cybercrime. Active Voice: The research aims to enhance India's defenses against these digital crimes by analyzing cybercrime trends and developing models to forecast future threats.

Data on cybercrime from the National Crime Records Bureau (NCRB) and Kaggle encompassing different Indian states between 2003 to 2022 were collected and analyzed by the researchers. Machine learning approaches like Logistic Regression, Random Forests, and CatBoost models were employed to identify vulnerable regions and detect patterns of cybercrime. The aim was to detect emerging threats and trends in cybercrime rates by focusing on state-specific analyses for tailoring prevention strategies more effectively.

The results indicated that cybercrime saw a clear increase across India, with significant variations in its impact on different regions. The study found the predictive models to be beneficial in identifying areas that are more prone to higher risks of cybercrime, thereby emphasizing the necessity for targeted security measures in those specific regions. Ultimately, this research underscores the essential role played by machine learning in combating cybercrime within India. Active Voice: The study supports the development of proactive strategies to protect against cybercrime by providing insights into potential future threats, thus contributing to a safer digital environment for India's citizens and businesses.

Date Of Submission: 08-04-2024

Date Of Acceptance: 18-04-2024 \_\_\_\_\_

#### I. Introduction

Digital technology is exploding at an exceedingly rapid pace, and it showers India with more benefits on one side, opening doors for a more growing problem: cybercrime. Activities include a number of criminal activities, for instance, hacking, fraud, and theft; the great threat that they pose to the safety of an individual, business, and overall nation digital infrastructure (Abidi et al., 2020). It is for this reason that this study intends to apply cutting-edge technology, essentially machine learning, for enhanced understanding and prevention of cybercrime. This research will focus on three main targets: the trends of cybercrime in the past, the new potential threats, and devising a predictive model for sensing and preventing future cybercrimes.

The study is hence very key, enhancing India's defense against cybercrime, analyzed and understood from the data available at the National Crime Records Bureau (NCRB), amongst other sources across the country. Such patterns are what the study tries to find in each case, to know who would appear to be at greater risk and what type of crime is on the rise. This data will be important in developing a predictive model of the most prone places and ways in which the cybercrimes could happen to offer intervention before the commission of the crime (Ramirez-Asis et al., 2023).

Therefore, its findings will be important for the decision makers, security agencies, and professionals among Indian government setups. It has been the potential for researchers to improve the cybersecurity mechanism in India with an in-depth and forecast trend of cybercrimes using machine learning techniques to discover unidentified threats (Saini & Kalia, 2023). They are not just data and digital assets; they need to be secured for a safer online environment for every individual in the country.

#### II. **Background Of The Study.**

The worldwide terrain has been radically altered by digital technologies, reshaping the way people, enterprises and governments interact, communicate and do business. This digital revolution has created an era of unparalleled connectivity, progress and financial expansion- propelling a move towards an intellect-based community (Sandhu, 2021). Nevertheless, amidst the numerous advantages of digitization correspondingly comes

DOI: 10.9790/0661-2602034149

an escalation in cyber dangers that present significant obstacles to cybersecurity measures and data privacy protection, undermining trust in all things digital (Al Obaidan & Saeed, 2021).

India, a rapidly growing economy with an increasing online populace, faces significant challenges posed by cyber threats. With its burgeoning digital infrastructure and over 1.3 billion people, India presents an attractive target for cybercriminals seeking to exploit weaknesses in the country's digital ecosystem (Ghosh, 2022). The threat landscape in India is evolving continually and multifaceted, ranging from sophisticated attacks on critical infrastructures and government institutions to widespread problems of financial fraudulence, such as identity thefts or harassment concerning online activities.

There are multiple reasons for the surge in cybercrime incidents observed in India, such as the swift implementation of digital technologies without proper safeguards, insufficient cybersecurity protocols and user education initiatives. Additionally, both national and international networks dedicated to committing cyber crimes have flourished (Özsungur, 2021). Furthermore, with COVID-19 necessitating remote work arrangements and online learning environments on a massive scale, an increase in threats, including attacks through ransomware or phishing attempts exploiting weaknesses within remote access systems, occurred.

To tackle the advancing threats, India must prioritize implementing proactive and successful cybersecurity measures to preserve its digital infrastructure, secure sensitive data, and build trust with users in the virtual marketplace. Advancing these initiatives lies in integrating leading-edge technologies, including machine learning, artificial intelligence and extensive data analysis, to rapidly identify potential cyber threats (Saeed et al., 2023).

Considering this context, this research aims to address India's urgent requirement for improved cybersecurity capabilities. This will be achieved by applying machine learning to predict and counteract cybercrime. The study aims to develop predictive models to detect emerging digital threats and forecast future trends in cybercrime. Ultimately, actionable intelligence generated from these models should empower policymakers, law enforcement professionals, and cybersecurity experts with superior tools necessary for safeguarding India's online domain (Bahuguna et al., 2019).

By fostering interdisciplinary collaboration and deploying rigorous methodologies alongside innovative approaches, this study hopes to furnish valuable insights for strengthening Indian computer systems against evolving attacks perpetrated by hackers or other bad actors who perpetrate such malicious deeds on behalf of their clients globally, enhancing their resilience vis-a-vis current critical issues concerning state security.

# III. Literature Review

## Machine Learning Approaches in Cybersecurity: A Comprehensive Review

This seminal review comprehensively covers the application of machine learning techniques for cybersecurity. This encompasses all areas: intrusion detection, malware analysis, anomaly detection, and threat intelligence. These reviews encompassed the major findings of existing research works and brought into perspective the strengths, limitations, and challenges entailed with the different machine learning algorithms for combating cybercrime. This paper will identify some of these threats to e-commerce and study some emerging trends and future directions of research in this rapidly changing field (Martínez Torres, Iglesias Comesaña, & García–Nieto, 2019; Handa, Sharma, & Shukla, 2019).

#### Predictive Analytics for Cybersecurity: A Survey of Current Trends and Future Directions

The aim of this study is to comprehend cyber threats by focusing on the most frequently employed form of predictive analytics, which entails machine learning and its application in cybersecurity. It will therefore assess the efficiency of the applied methodology, techniques, and tools used for conducting predictive cybersecurity analytics and discuss the applicability of its efficiency toward the identification and alleviation of cyber risks. Basically, it seeks to ask the respondents how the integration of predictive analytics is done with other approaches towards cybersecurity, like intelligence sharing in threats and security orchestration, to promote overall capabilities in defense from cyberattacks (Xin et al., 2018).

#### Deep Learning for Cybersecurity: Challenges, Opportunities, and Future Directions

The focus of this review is to determine the effectiveness of deep learning techniques in carrying out cybersecurity tasks, such as identifying intrusions, categorizing malware and recognizing phishing attempts. This book offers insight into different domain-specific deep learning models: how traditional models, such as CNNs, RNNs, etc., in isolation are not enough to effectively deal with convoluted and dynamic cyber threats. It also outlined the challenges regarding deployment in realistic cyber security environments, and potential ways for future research and development (Bharadiya, 2023).

#### Cyber Threat Intelligence: A Comprehensive Review of Concepts, Methods, and Applications

This review gives an overview of cyber threat intelligence (CTI) and its role in improving the cybersecurity posture. It includes the CTI data collection, analysis, dissemination, and proactive use to mitigate threats. This review investigates ways in which machine learning and artificial intelligence methodologies and algorithms can be incorporated into CTI frameworks for the automation of threats' detection, attribution, and response. This review also comprises the challenges that arise during the implantation of CTI, which includes data quality, privacy issues or barriers, sharing information related to such issues, and overcoming obstacles from some of the suggested strategies (Dasgupta & Collins, 2019).

#### Adversarial Machine Learning: A Survey of Techniques, Applications, and Defense Strategies

The survey conducts a thorough evaluation of adversarial tactics in machine learning, encompassing evasion attacks, poisoning attacks, and model inversion attacks. The purpose is to address the increasing menace posed by these types of attacks on machine learning models. It elaborates on how adversarial attacks would affect systems on cybersecurity and presents different mechanisms of defense: robust training, adversarial training, and model verification that can be used to mitigate the adversarial manipulation risks. It exposes equally the quest to correlate interdisciplinary research and, at the level of industry, find a solution to their changing problems of adversarial machine learning in cybersecurity (Fraley & Cannady, 2017).

### IV. Research Methodology

#### **Data and Sources of Data**

The study sourced data from the National Crime Records Bureau (NCRB) and an Open data repository (Kaggle) on cybercrime. The NCRB data deals with the time frame (2003-2022), geographical location of India, and number of cybercrimes based on the IT and IPC acts. On the other hand, the Kaggle data also comprises the cumulated timeline and the geographical locations in India (states and union territories), but its focus is on the number of rates of cybercrime based on motives.

#### Data Processing and Analysis

The preprocessing phase will encompass data cleaning, handling missing values, merging data based on states to extract useful features, and conducting data mining for longitude, latitude, and geo positions of states/union territories. These tasks aim to standardize the dataset for predictive model application.

The trends of cybercrime rates from 2014-2021 will be analyzed through exploratory data analysis. This includes state-specific analysis to identify emerging threats and anomalies within specific states. Our methodologies include descriptive statistics, time-series trend analysis, and feature-specific analysis such as states, population density, and categorization by state and union.

#### **Anomalies Detection**

Anomaly detection can uncover data points that are significantly different from the majority. This process reveals crime-dense regions and indicates fraud, errors, or other areas of interest.

#### DBSCAN (Density-Based Spatial Clustering of Applications with Noise)

DBSCAN is a density-based clustering algorithm that groups closely packed points together and identifies outliers in low-density regions. It operates on the concept that clusters correspond to dense areas in the data space, which may be separated by less populated regions.

#### Defining concepts:

1. Epsilon ( $\epsilon$ ): A radius within which to search for neighboring points.

2. MinPts: The minimum number of points required to form a dense region (cluster).

3. Core Point: A point that has at least MinPts neighbors within distance  $\epsilon.$ 

4. Border Point: A point that is within distance  $\varepsilon$  of a core point but does not have MinPts neighbors.

5. Noise Point: A point that is neither a core point nor a border point.

#### Algorithm Steps:

- 1. Randomly select a point that has not been visited.
- 2. Expand the cluster around the selected point by adding all reachable points within distance  $\epsilon$ .
- 3. If the point is a core point, a cluster is formed. If it's a border point, the point is assigned to a nearby cluster. Otherwise, it's marked as noise.
- 4. Repeat the process until all points have been processed.

### **Infusion Forest**

The Isolation Forest algorithm detects anomalies by randomly selecting a feature and then randomly choosing a split value between the maximum and minimum values of the selected feature. It partitions the dataset recursively until it isolates all data points, creating an ensemble of isolation trees.

#### Algorithm Steps:

- 1. Randomly select a feature and split the value.
- 2. Partition the data based on the feature and split value.
- 3. Repeat the process recursively for subspaces until all data points are isolated.

The results would be visualized by showing the clusters of outlier regions, areas with fewer outlier regions could be affected by other factors such as socioeconomic factors or population density.

#### Feature Engineering

To establish the significance of features required for building a predictive model, Logistic Regression (LR) classification method can be employed. LR is a conventional statistical technique extensively applied in binary classification duties. In this study, employing LR as a benchmark model enables comparison with more complex algorithms and allows interpretation to ascertain feature importance in predicting incidents of cybercrime.

### **Model Selection**

CatBoost: CatBoost is a gradient-boosting algorithm deliberately created to perform exceptionally well with categorical characteristics, which implies it is an ideal option for datasets where city names are classified variables. Its efficiency in managing categorical data without elaborate preprocessing procedures makes it valuable for this study.

Random Forest (RF): To enhance forecast precision and diminish overfitting, the Random Forest (RF) Technique of Ensemble Learning employs many decision trees. Its ability to handle extensive datasets with both numeric and categorical attributes suits it for forecasting the incidence of cybercrime in India.

XGBoost (XG): XGBoost is a highly capable gradient-boosting method that is known to excel with structured data and offers ample room for growth. Moreover, it can handle missing values and outliers seamlessly. Implementing XGBoost in this research could facilitate the identification of subtle patterns within the dataset which may result in accurate predictions of cybercrime occurrences.

Validating several assumptions is necessary to ensure the reliability of a linear regression model. These include verifying linearity, independence in observations, homoscedasticity (uniform variance of errors), and confirming normal distribution existing in residuals. Meeting these requirements is essential for considering the model trustworthy. In this investigation's feature selection process, relevant features consisting of demographic data like population size or geographic location alongside other possible factors linked with cybercrime incidents -such as socio-economic indicators- are chosen as independent variables based both on theoretical knowledge and empirical evidence suggesting their potential influence.

### **Model Evaluation**

By conducting feature importance analysis, policymakers and law enforcement agencies in India can identify the key factors that contribute to cybercrime incidents. The obtained insights will be valuable for addressing this issue effectively. In addition, the predictive proficiency of every algorithm will be assessed by utilizing performance metrics like Mean Squared Error (MSE) and R-squared (R2) score. The research objective is to contrast CatBoost, LR, SVR, RF, and XGBoost algorithms' computational efficiency as well as predictive accuracy to determine their relative strengths.

The Mean Squared Error (MSE) measures how much the predicted values of a target variable differ from their actual counterparts, by taking an average of the squared differences. Meanwhile, the R2 score denotes what proportion of variance in said dependent variable can be foreseen based on independent variables. The quality performance for models is indicated by higher R2 scores and lower MSE. To showcase algorithm strengths and limitations, outcomes are presented both visually and as tables.

### V. Result And Discussion

#### **Descriptive Analysis:**

Table 1 presents annual cybercrime statistics in India from 2014 to 2021, tracking key descriptive measures. In 2014, cybercrimes averaged at 267 incidents with a median of 103.5, suggesting a skewed distribution where most incidents were of lower magnitude compared to a few high-intensity events, as the maximum reaches 1879. Through 2015 and 2016, there is a slight uptick in mean and median values, indicating a growing trend in both typical (median) and extreme (maximum) cybercrime incidents.

This rising trajectory steepens from 2017 onwards, with the mean more than doubling from 2016 to 2017, and the maximum surging to 4971. By 2020, the data portrays a significant escalation, with the mean reaching 1390, and maximum recorded incidents at 11097, reflecting an intensified cybercrime landscape. The median also sees substantial growth, particularly from 2020 to 2021, where it almost doubles, mirroring the increasing regularity of substantial cybercrime events. The broadening range between percentiles over the years underscores escalating variability and severity in cybercrime incidents, necessitating robust machine learning-driven cybersecurity solutions to proactively identify and counteract these threats.

Year	Mean	Median	Standard Deviation	Minimum	25th Percentile	75th Percentile	Maximum	
2014	267	103.5	444	0	16.75	283.75	1879	
2015	322	122.5	553	0	7.5	314	2208	
2016	342	94	603	0	7	371.75	2639	
2017	605	166.5	1103	0	9.25	606	4971	
2018	757	180	1482	0	18.5	765.75	6280	
2020	1390	270	2694	0	26.75	1300.75	11097	
2021	1472	434.5	2649	0	28.5	1435.75	10303	

**Table 1: Descriptive Statistics** 

Source: Author's computation (2024)

### **Overall Trend Analysis**

From 2014 to 2021, the trend of cybercrime rates in India depicted by Figure 1 is on an upward trajectory. The years spanning from 2014 until 2016 observe a gradual yet consistent increase revealing how widespread digital expansion impacted the nation. This period could indicate that during those early stages of developing cyber infrastructures were emerging, paving the way for greater opportunities exploited by cybercriminals.

From 2017 to 2021, there was a sharp increase in cybercrime rates. The biggest leap occurred from 2018 to 2019 indicating that as digital usage grew deeper, so did the sophistication and frequency of attacks. This continual rise highlights an immediate necessity for strengthened cybersecurity measures. With machine learning's predictive capabilities, integrating it into India's cyber defense strategy could play a crucial role in halting this concerning progression. The consistent upward trend not only reflects India's expanding online presence but also emphasizes the growing significance of utilizing advanced technologies such as machine learning to enhance security against cyber threats.

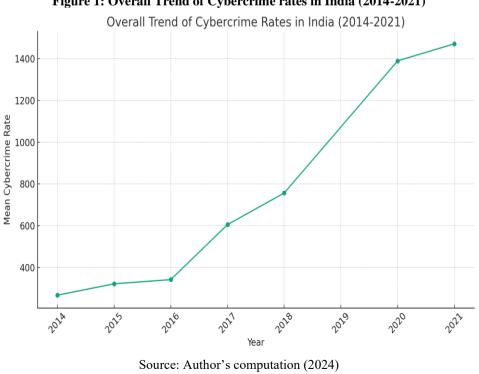


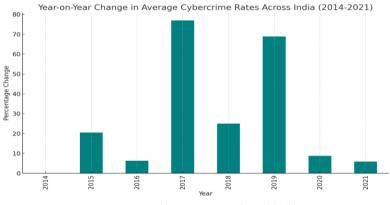
Figure 1: Overall Trend of Cybercrime rates in India (2014-2021)

#### Year-on-Year Change Analysis

Figure 2 presents a bar chart depicting the average cybercrime rates in India from 2014 to 2021 with year-on-year percentage changes. In terms of growth, there were moderate increases during the years 2014 and 2015. However, this trend took a downward turn in 2016 suggesting that countermeasures had been effective or it was only temporary respite. However, things changed drastically as there was an exceptional spike seen in cybercrime rate during the year of 2017 indicating increased activities by hackers/exploitation via new means available for them at that time.

Between 2018 and 2019, a noteworthy decrease in growth indicates that there may have been success in combating cybercrime or changes made to reporting practices. The year 2020 witnessed a significant increase that may have been provoked by amplified digital engagement and susceptibilities as a result of the COVID-19 crisis. By 2021, the rate of growth decreased yet again likely because of improved cybersecurity measures or stabilization after last year's surge.

These fluctuations underscore how cybercrime trends are constantly evolving and responsive - ultimately emphasizing the urgent need for machine learning with adaptive algorithms as proactive defense mechanisms within India's digital environment.





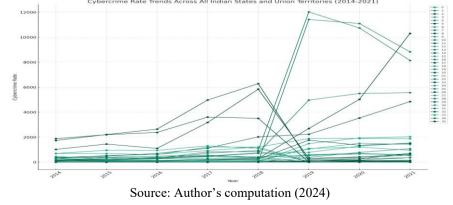
Source: Author's computation (2024)

#### **State-Specific Trend Analysis**

From 2014 to 2021, cybercrime rates in Indian states and union territories increased moderately. Figure 3 illustrates this trend, showing a gradual rise in incidents until 2016. However, from 2017 to 2018, there was a sharp surge in rates, with certain regions experiencing an especially steep climb. These findings indicate the growth of a growing cybercrime landscape in India over this period.

After 2018, there is a noticeable fluctuation in cybercrime rates. In 2019, it reaches a dramatic peak but then declines in 2020. This could be due to variations in reporting methods, enforcement efficiency, or preventive measures being implemented. However, the decrease does not last long due to a rebounding pattern in 2021. The extreme spikes and falls highlight inconsistent trends across different regions and emphasize the complex nature of cybercrime dynamics. Advanced solutions like machine learning are needed to effectively predict, detect, and counteract cyber threats. The variability and upward trajectory of these threats emphasize the pressing need for such technology. Machine learning plays a critical role in bolstering cyber defenses against hackers.



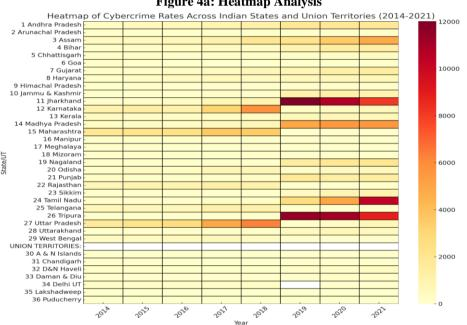


#### **Emerging Threats result**

The heatmap provides a visual comparison of cybercrime rates across Indian states and union territories from 2014 to 2021, as shown in figure 4a. Darker shades represent higher rates; thus, the map offers a stark visual depiction of regions with the most significant cybercrime challenges. For instance, some states - Maharashtra and Uttar Pradesh being notable examples - show a pronounced darkening over the years. This striking trend highlights a substantial rise in cybercrime incidents that may potentially correlate with their larger populations and robust tech sectors.

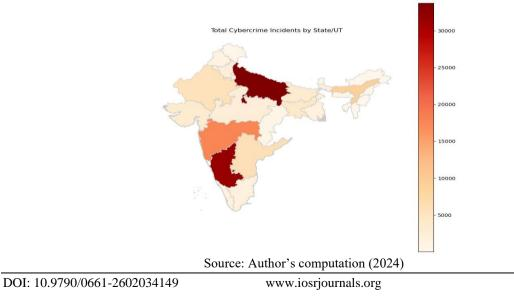
In contrast, Sikkim and Lakshadweep maintain lighter shades throughout the period in order to indicate lower cybercrime rates. This could reflect smaller populations or fewer reporting instances. Notably, Telangana exhibits a fluctuating pattern which may suggest varying levels of digital literacy and changing effectiveness of law enforcement.

Tailored machine learning solutions are needed in each region to address the uneven spread of cybercrime across India, as highlighted by this heatmap. Machine learning systems trained on vast datasets can be beneficial in high-risk areas for predicting and responding to complex cyber threats. Conversely, regions with lower rates can concentrate on utilizing preventative machine learning tools to maintain their safety records. In the diverse and dynamic landscape of cybercrime in India, adopting machine learning can help create robust and adaptive defenses across the board.



**Figure 4a: Heatmap Analysis** 

Figure 4: Total Cybercrime incidents by State/UT



# Machine Learning Model Results

#### Feature Importance results from Logistic regression

- 1. Accuracy: The accuracy of the logistic regression model is approximately 0.43, indicating that the model correctly predicts the class label (True or False) for around 43% of the samples.
- 2. Precision, Recall, and F1-score: For the True class (indicating higher cybercrime incidents), the precision is 0.75, recall is 0.50, and F1-score is 0.60. This suggests that when the model predicts cybercrime incidents to be True, it is correct 75% of the time, but it only captures 50% of all true cybercrime incidents. The F1 score is a balance between precision and recall.
- 3. Best Hyperparameters: The best hyperparameter for regularization strength (C) is found to be 0.001.
- 4. Cross-Validation Mean Accuracy: The mean accuracy obtained through cross-validation is 1.0, indicating that the model performs well across different folds of the data.
- 5. Feature Importance: The feature importance values indicate the contribution of each feature to the prediction. Features such as "Fraud", "Causing Disrepute", "Sexual Exploitation", "Others", and "Mid-Year Projected Population (in Lakhs)" have relatively higher importance values, suggesting they play a more significant role in predicting cybercrime incidents. On the other hand, features like "Personal Revenge", "Anger", "Prank", and "DBSCAN Labels" have very low importance values, indicating they have minimal impact on the predictions.
- Overall, while the logistic regression model achieves a decent accuracy, there might be limitations in its predictive performance, especially in capturing true cybercrime incidents.

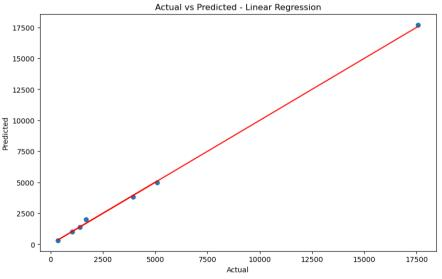
The results of the model in predicting the number of times a cybercrime incident might occur based on city, and other features are shown below in Table 2.

Model	MSE	R2				
Linear Regression	5.938267e+06	0.809734				
Random Forest	7.027028e+06	0.774850				
XGBoost	1.606255e+07	0.485346				
CatBoost	5.938267e+06	0.809734				

#### **Table 2: Machine Learning Model Results**

Source: Author's computation (2024)

Linear Regression and CatBoost outperform other models with the lowest MSE and highest R2 score, indicating a good fit to the data, suggesting it captures the variance in the data well and provides reliable predictions.



# Figure 5: Actual vs Predicted - Linear Regression

Random Forest and XGBoost show higher MSE values and relatively lower R2 scores compared to Linear Regression and CatBoost, indicating they might not generalize as well or capture the underlying patterns in the data as effectively. Overall, Linear Regression and CatBoost seem to be the most suitable models for predicting cybercrime incidents based on the data.

#### V. Conclusion

This study has shown the increasing weak spots that come along with India's move towards being more digital. The research also shows a rising trend in cyber criminal activities which makes it important to have defense strategies specific to this region. The use of machine learning techniques like Logistic Regression, Random Forest and CatBoost has made it possible to predict when possible cyber crimes could happen - this allows for action before they occur.

The ability of machine learning to predict cybercrime shows how powerful it is to use data analysis technologies for strengthening defense. This method helps both in stopping threats and enhancing comprehension about the changing nature of cybercrime as India becomes more digitized. The study supports including this kind of prediction analytics into the country's cybersecurity system as an important step for staying ahead of criminals.

In conclusion, the research gives a base for improving security in India's digital areas. It supports keeping up with new ideas and working together to make policies based on these findings. Such actions are expected to protect Indian people's data privacy and financial safety while strengthening the growing digital market's honesty - all shaping a direction towards a safe internet future.

#### References

- Al Obaidan, F., & Saeed, S. (2021). Digital Transformation And Cybersecurity Challenges: A Study Of Malware Detection Using Machine Learning Techniques. In Handbook Of Research On Advancing Cybersecurity For Digital Transformation (Pp. 203-226). Igi Global.
- [2] Asur, S., & Huberman, B. A. (2011). Predicting The Future With Social Media. Hp Laboratories Technical Report, 2, 2011.
- [3] Bahuguna, A., Bisht, R. K., & Pande, J. (2019). Assessing Cybersecurity Maturity Of Organizations: An Empirical Investigation In The Indian Context. Information Security Journal: A Global Perspective, 28(6), 164-177.
- Bollen, J., Mao, H., & Zeng, X. (2011). Twitter Mood Predicts The Stock Market. Journal Of Computational Science, 2(1), 1-8.
  Ch., R., Gadekallu, T., Abidi, M., & Al-Ahmari, A. (2020). Computational System To Classify Cyber Crime Offenses Using
- [5] Chi, K., Gadekand, T., Aold, M., & Al-Anniar, A. (2020). Computational System To Classify Cyber Crime Orienses Osing Machine Learning. Sustainability. Https://Doi.Org/10.3390/Su12104087.
  [6] Ghosh, K. (2022). Cybersecurity In Digital India. International Journal For Multidisciplinary Research.
- [6] Ghosh, K. (2022). Cybersecurity In Digital India. International Journal For Multidisciplinary Research. Doi 10.36948/Ijfmr.2022.V04i06.1175
- [7] Gonzalez-Bailon, S., Borge-Holthoefer, J., Rivero, A., & Moreno, Y. (2011). The Dynamics Of Protest Recruitment Through An Online Network. Scientific Reports, 1, 197.
- [8] Mathew, A., Et Al. (2021). Leveraging Machine Learning To Reduce Cybercrime In India. Mathematical Problems In Engineering, 2021, 6688750.
- [9] Ramirez-Asis, E., Penadillo-Lirio, R., Acosta-Ponce, W., Norabuena-Figueroa, R., Ramírez-Asís, N., & Arbune, P. (2023). Investigating The Intersection Of Cybercrime And Machine Learning: Strategies For Prevention And Detection. 2023 International Conference On Innovative Data Communication Technologies And Application (Icidca), 203-209. <u>Https://Doi.Org/10.1109/Icidca56705.2023.10099631</u>.
- [10] Saeed, S., Altamimi, S. A., Alkayyal, N. A., Alshehri, E., & Alabbad, D. A. (2023). Digital Transformation And Cybersecurity Challenges For Businesses Resilience: Issues And Recommendations. Sensors, 23(15), 6666.
- [11] Saini, S., & Kalia, D. (2023). Detection Of Cyber Attacks Using Machine Learning. International Journal For Research In Applied Science And Engineering Technology. Https://Doi.Org/10.22214/Ijraset.2023.55918.
- [12] Sandhu, K. (Ed.). (2021). Handbook Of Research On Advancing Cybersecurity For Digital Transformation. Igi Global.
- [13] Özsungur, F. (2021). Business Management And Strategy In Cybersecurity For Digital Transformation. In Handbook Of Research On Advancing Cybersecurity For Digital Transformation (Pp. 144-162). Igi Global.