Use of Electronic Journals through UGC-Infonet Consortium by the Research Scholars of Sri Venkateswara University, Tirupati A Study

Dr. M.Prasantha Kumari¹ Dr. S.Lakshmi²

¹ Department of Library and Information Science, Sri Venkateswara University, Tirupati, A.P. ² Department of Library and Information Science, Intell Engineering College, Anantapuramu, A.P.

Abstract: The study aimed at the use of E-journals through UGC- INFONET consortium and its impact among the research scholars of Sri Venkateswara University, Tirupati. Structured questionnaire was designed to collect the data. Out of 157 questionnaires 148 filled in questionnaires were received back. The present study demonstrates and elaborates the various aspects of use of UGC- INFONET consortium such as frequency of library visits, purpose of using e journals, awareness about UGC INFONET, place of accessing e journals, type of referred journals, preferred search, search method, preferred form, level of satisfaction of internet facility, opinion on information content in e journals and problems faced by research scholars while accessing e journals through UGC INFONET consortium. And also highlights the suggestions made by the research scholars of Sri Venkateswara University who are the respondents of the study.

Keywords: Consortium, Electronic journals, Electronic resources, UGC-INFONET, University library

I. Introduction

1. Introduction

The process of Information acquiring, storing, organizing, accessing and retrieving has changed due to recent advances in Information and Communication Technology. It has led to the creation and organization of Electronic Information Resources. These Electronic Information Resources include E-journals, E-books, CD-ROM Databases, Online Databases etc.. Electronic Journals are being used by the academic community in the Universities. They are the main resources especially for the researchers and occupying a significant role in their research. The research scholars need to refer number of journals to write the literature review which is very important in the Social Science Research.

1.1 Previous studies

Teachers, research scholars as well as students have conducted significant studies on the present topic UGC INFONET and use of e- journals. They help the researchers who are the authors of the present article, to establish the importance of the topic and provide background information needed to understand the study. The authors tried to establish the study as one link in a chain of research that is developing knowledge in the field. Here the authors present few relevant searches which they have referred to complete the study.

The paper was written to provide an insight into UGC-Infonet Project and bring awareness to the library and information professionals, research scholars, and faculty and post graduate students of library and information science regarding how to access library and information science electronic journals covered under UGC-Infonet project for their academic and research activities. (Vishala, B, 2005). A survey was conducted through a guestionnaire circulated among 40 research scholars (Ph.D and M.phil) and 28 students (MLISC)studying in the DLIS, University of Delhi and the response rate was 94 per cent. The study showed that e-journals performed an increasingly important role in research and the users felt the need for training in the area of managing references in using e-journals (Madhusudhan, 2008). The study focused on the use of the UGC-Infonet Digital Library Consortium Resources by research scholars and faculty members of university of Delhi in History and Political Science. The paper attempted to define the consortium, its objectives, scope, eresources subscribed and the government initiative to provide current information in various disciplines for research and teaching excellence. (Bhatt, 2010). The survey was conducted among 100 research scholars of various departments like history, Political Science, Psychology, Sociology and Economics at the faculty of Arts, Banaras Hindu University, Varanasi. The study found that there was a demand for more e-journal titles although a substantial number of users (61.90%) are satisfied with the existing model of UGC-Infonet Consortium. The study concluded that comprehensive training on availability and usability would be of great help to the users. (Mukherjee and Prashant Kumar, 2010). The study examined the use of UGC-INFONET consortium by the research scholars of Delhi University, Delhi. It was revealed that most of the research scholars were

aware about the consortium and the purpose of accessing was they used consortium for research and for keeping update in their subjects. Most of the scholars felt easy to use E-journals rather than printed journals. But the level of satisfaction regarding the facility of internet is low. They were in need of full text articles and they required effective training and orientation course on how to use e-journals effectively.(Ahmad, Basha and Fatima, 2012). The paper focused on the study of usage of e-resources available through UGC-INFONET Digital Library Consortium by University of Pune users. The objective was to find trends in usage of eresources and which e-resources were used to the maximum and the study revealed that usage of e-resources is increasing and more uses were getting awareness of e-resources and using e-databases. The study revealed various patterns of use by the professors and Associate Professors and they got to acquire the guidance and experience for accessing the scholarly journals from the library staff and from the senior faculty members. It was found that lack of training for accessing is an obstacle in proper and full utilization of them. (Baskaran and Kishore Kumar, 2013). The paper focused on the study of usage of e-resources available through UGC-INFONET Digital Library Consortium by University of Pune users. The objective was to find trends in usage of e-resources and which e-resources were used to the maximum and the study revealed that usage of e-resources is increasing and more users were getting awareness of e-resources and using e-databases (Nagesh Lakshman and Neela, 2013).

About UGC-Infonet Digital Library Consortium The UGC-Infonet Digital Library Consortium was formally launched in December, 2003 by Honorable Dr. A P J Abdul Kalam, the then President of India soon after providing the Internet connectivity to the universities in the year 2003 under the UGC-Infonet programme. The Consortium proved to be a recipe to university libraries which have been discontinuing subscription of scholarly journals because of "Serials Crisis". The term "serials crisis" refers to exponential and continuing increase in subscription cost of scholarly journals. The crisis is a result of rise in cost of journals much faster than the rate of inflation, increase in number of journals and the paucity of funds available to the libraries.

The Consortium provides current as well as archival access to more than 4500 core and peer-reviewed journals and nine bibliographic databases from 23 publishers and aggregators in different disciplines. The programme has been implemented in phased manner. In the first phase that began in 2004, access to e-resources was provided to 50 universities who had Internet connectivity under the UGC-Infonet Connectivity programme of the UGC. In the second phase, 50 more universities were added to the programme in the year 2005. So far 120 Universities out of 171 that come under the purview of UGC, have been provided differential access to subscribed e-resources. These e-resources cover almost all subject disciplines including arts, humanities, social sciences, physical sciences, chemical Sciences, life sciences, computer sciences, mathematics, statistics, etc. The programme was wholly funded by the UGC and executed by the INFLIBNET (Information and Library Network) Centre, Ahmedabad.

Information and Library Network (INFLIBNET) Centre is an Autonomous Inter-University Centre (IUC) of University Grants Commission (UGC) involved in creating infrastructure for sharing of library and information resources and services among Academic and Research Institutions. INFLIBNET works collaboratively with Indian university libraries to shape the future of the academic libraries in evolving the information environment.

1.3. Sri Venkateswara University- Brief profile

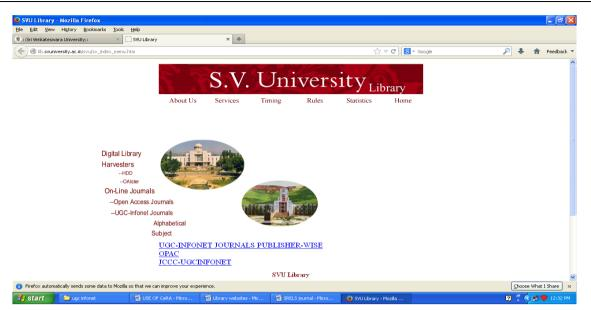
Sri Venkateswara University was started in the year 1955 to serve the information needs of the Students, Researchers and Faculty Members of the SVU College of Arts and Sciences & SVU College of Engineering and Non-teaching staff. It has a total collection of 3, 69,000 volumes which includes 40,000 bound volumes of journals and nearly 3600 theses and dissertations. It currently subscribes to 425 current Journals of national and international importance.

The library provides services such as lending of books, Reference and Bibliographic Service, Reprographic Service and Inter Library Loan Service. The Novel feature of University Library is the establishment of "Competitive Examinations Cell" in the year 2000 with the main objective of providing reading material for student community preparing for various competitive examinations. The Cell provides books and journals relating to Civil Services, Andhra Pradesh Public Service Commission, TOEFL, GATE, GRE, GMAT, CAT, UGC-NET and other competitive examinations. The library also offers the following web-based information services:

- Digital Library includes Theses and Dissertations submitted to SVU and publications of SVU Faculty.
- HDD: Harvester of Digital Documents, through this service one can access full text of publication available in world wide Open Access digital repositories of Chemistry.
- OAIster. Using OAIster website one can access full-text publication on every conceivable subject
- On-line Journals. One can access Free Internet journals on various subjects. In addition, if the users are on SVU LAN (Local Area Network) can access UGC-INFONET Journals.

Here the authors present the home page of Sri Venkateswara University Digital Library.

Use of Electronic Journals through Ugc-Infonet Consortium by the Research Scholars of



1.4 Objectives

- 1.4.1. To identify the use and impact of UGC-INFONET Consortium on students
- 1.4.2. To know the purpose of using Consortium
- 1.4.3. To know the satisfaction of users while using Consortium
- 1.4.4. To know the problems faced by the students in accessing e-journals through Consortium
- 1.4.5. To suggest the ways and means for effective use of UGC- INFONET Consortium.

1.5. Methodology

Questionnaire method is followed to collect the data from the students. For this, a questionnaire was prepared and distributed to 157 students. Out of 157 users, 148 users have responded. Total response from the users is 94.26%. The collected data is presented in the form of tables and analyzed by using a simple method of calculation.

1.6. Scope for the study

The present study focuses on the Use of Electronic Journals through UGC-Infonet Consortium by the research scholars of Sri Venkateswara University, Tirupati: A Study.

II. Results and discussions

It is evident from Table.1 that 64 (43.24%) respondents visit library daily. About 42 (28.37%) respondents visit library once in a week, this is followed by 21 (14.18%) respondents visiting library fortnightly, 13 (8.78%) respondents visiting library once in a month and about 08 (5.41%) respondents visiting the library occasionally. The same data is shown in Fig.1with a pie diagram.

Table 2 depicts that 148 (100%) respondents are aware of the UGC-Infonet Consortium.

It is evident from table.3 that 82 (55.41%) of the respondents know the consortium through library staff followed by 32 (21.62%) respondents through friends, 21 (14.18%) respondents through teachers and about 13 (8.78%) respondents know it by themselves. (Shown in Fig.2)

Table 4 shows that 76(51.36%) respondents were accessing e-journals in their departments whereas 72(48.64%) respondents were accessing in the library. (as shown in Fig.3)

Table .5 represents that 82(55.41%) respondents are using e-journals for the purpose of their study/Research whereas 48(32.43%) are using to publish articles and about 18(12.16%) respondents are using to update themselves in the subject area. (as shown in Fig.4)

It is evident from table.6 that 92(62.16%) respondents preferred peer reviewed journals, 38 (25.67%) respondents preferred professional journals and about 18(12.16%) respondents preferred society publications.Fig.5 shows this data diagrammatically.

Table .7 depicts that 53(35.81%) respondents were searching through My Journals, 52(35.13%) respondents through browse journals, 28(18.91%) through quick search and about 15 (10.13\%) are searching through Advanced Search. (Fig. 6)

It is clear from Table.8 that research scholars of Sri Venkateswara.University followed different search methods such as Author search (25.67%), Title search (29.05%), Subject search (10.13%) and key word search (35.13%). But maximum number of respondents opt keywords like search method. (Fig.7)

From Table.9 it is understandable that maximum number of (83.10%, 123 research scholars) respondents gave preference to access full text articles from e-journals and remaining (16.89%, 25 research scholars) respondents gave preference to access only the abstracts from e-journals. (Fig.8)

Generally the habits of persons are different. In the same way the habits of respondents of present study are also different. From the analysis 69.59% of research scholars gave preference to save articles in separate folder for further reference, 23.64% wanted to read articles online directly and only 6.75% gave preference to take printouts. This is shown in table.10. (Fig.9)

It is very clear that from Table.11 that 100% of respondents are opinioned that there was an impact of UGC infonet journals on study/ research. (Fig.10)

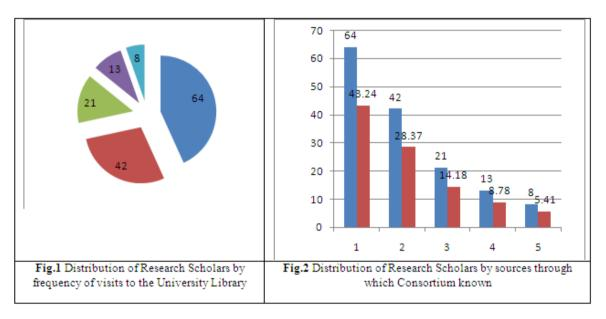
Table.12 says that 66.21% of research scholars were satisfied with existing internet facility and only 33.78% were dissatisfied with the same.

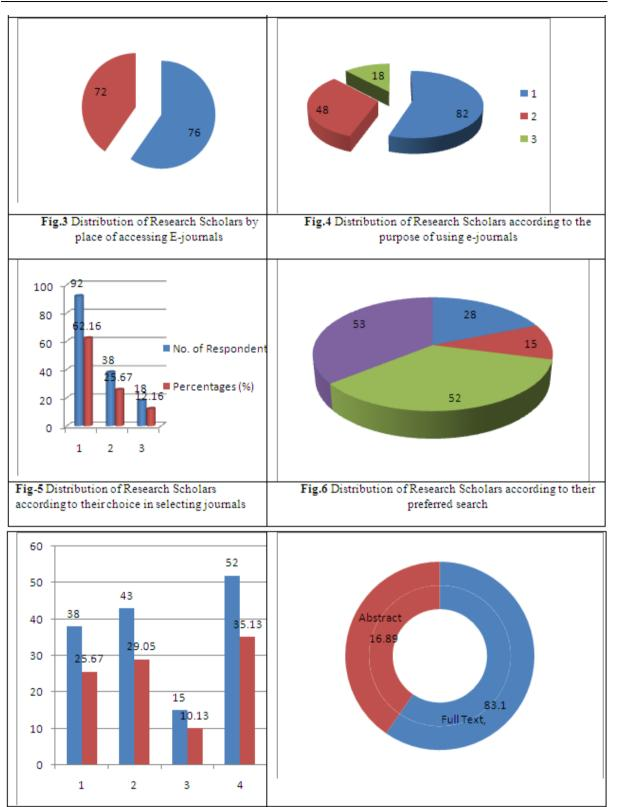
Table.13 is regarding respondents' opinion on information content in e-journals when compared to print versions. Maximum number of (63.51%) respondents opined that information content in e-journals was better than print versions, 8.10% of respondents felt that they were same as that of print versions, 2.71% respondents felt that they were not better than print versions and 25.67% respondents expressed the opinion i.e. 'not sure'.

Table.14 represents the problems which were faced by research scholars while accessing e-journals through UGC-infonet in S.V. University, Tirupati. The problems they mentioned were lack of availability of personal computers and bandwidth (16.89% respondents), unfamiliarity with the search methods (76.35% respondents), information was not relevant to the subject (4.72% respondents) and lack of support from the library staff (2.02% respondents).

From Table.15 it can be understood that 68.91% of respondents felt that there was a need for orientation / Training programme to access e-journals through UGC-Intone and remaining (31.09%)felt that not necessary any orientation or training was not necessary for the same.

84.46% of research scholars expressed their feeling about UGC infonet consortium as a boon for them, but 15.54% answered that it was not a boon.





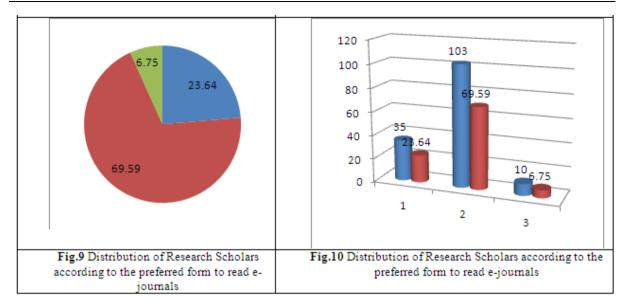


Table.1 Distribution of Research Scholars by frequency of visits to the University Library

Sl.No.	Frequency of Visits to the University Library	No. of Respondents	Percentages (%)
1	Daily	64	43.24
2	Once in a week	42	28.37
3	Once in a fortnight	21	14.18
4	Once in a month	13	8.78
5	Occasionally	8	5.41

Table .2 Distribution of Research Scholars by awareness on UGC-Infonet Consortium

Sl.No.	Awareness on UGC-INFONET	No. of Respondents	Percentages (%)
1	Yes	148	100
2	No	-	

Table .3 Distribution of Research Scholars by sources through which Consortium known

Sl.No.	Sources through which UGC-INFONET known	No. of Respondents	Percentages (%)
1	Library Staff	82	55.41
2	Teachers	21	14.18
3	Friends	32	21.62
4	Self taught	13	8.78

 Table .4 Distribution of Research Scholars by place of accessing E-journals

Sl.No.	Place of accessing E-journals	No. of Respondents	Percentages (%)
1	Library	72	48.64
2	Department	76	51.36

Table .5 Distribution of Research Scholars according to the purpose of using e-journals

Sl.No.	Purpose	No. of Respondents	Percentages (%)
1	Study/Research	82	55.41
2	Publish articles	48	32.43
3	Keep up to date in the subject area	18	12.16

Table. 6 Distribution of Research Scholars according to their choice in selecting journals

Sl.No.	Type of referred journals	No. of Respondents	Percentages (%)
1	Peer reviewed Journals	92	62.16
2	Professional Journals	38	25.67
3	Society Publications	18	12.16

Table – 7 Distribution of Research Scholars according to their preferred search

Sl.No.	Preferred Search	No. of Respondents	Percentages (%)
1	Quick Search	28	18.91
2	Advanced Search	15	10.13
3	Browse Journals	52	35.13
4	My Journals	53	35.81

	8		
Sl.No.	Search Method	No. of Respondents	Percentages (%)
1	Author	38	25.67
2	Title	43	29.05
3	Subject	15	10.13
4	Keywords	52	35.13

Table .9 Distribution of Research Scholars according to the preferred form of e-journal

Sl.No.	Preferred form of e-journal	No. of Respondents	Percentages (%)
1	Abstract	25	16.89
2	Full Text	123	83.10

Table.10 Distribution of Research Scholars according to the preferred form to read e-journals

Sl.No.	Preferred form to read e-journals	No. of Respondents	Percentages (%)
1	Read articles online	35	23.64
2	Save articles in a separate folder for further	103	69.59
	reference		
3	Printout form	10	6.75

Table.11 Distribution of Research Scholars according to the Impact of UGC-Infonet journal on study/research

Sl.No.	Impact of UGC-Infonet Journals on Study/Research	No. of Respondents	Percentages (%)
1	Yes	148	100
2	No	-	-

Table.12 Distribution of Research Scholars according to the satisfaction with existing Internet facility

Sl.No.	Satisfaction with existing Internet facility	No. of Respondents	Percentages (%)
1	Yes	98	66.21
2	No	50	33.78

Table.13 Distribution of Research Scholars according to the opinion about Information content in E-journals

Sl.No.	Opinion about Information content in E-	No. of Respondents	Percentages (%)
	journals when compared to print versions		
1	Better than print versions	94	63.51
2	Same as that of versions	12	8.10
3	Not better than print versions	4	2.71
4	Not sure	38	25.67

Table.14 Distribution of Research Scholars according to the problems while accessing e-journals

Sl.No.	Problems faced by respondents while accessing e-journals	No. of Respondents	Percentages (%)
1	Lack of availability of personal computers and bandwidth	25	16.89
2	Unfamiliarity with the search methods	113	76.35
3	Information is not relevant to the subject	7	4.72
4	Lack of support from the library staff	3	2.02

Table.15 Distribution of Research Scholars according to the need for orientation/training programme

Sl.No.	Need for orientation/Training programme	No. of Respondents	Percentages (%)
1	Yes	102	68.91
2	No	46	31.09

Table.16 Distribution of Research Scholars on opinion about UGC-Infonet Consortium is boon for researchers

Sl.No.	Opinion about UGC-Infonet Consortium	No. of Respondents	Percentages (%)
1	Yes	125	84.46
2	No	23	15.54

III. Conclusions

1. More number of users were visiting the library daily.

- 2. All the users were aware of the UGC-Infonet Consortium
- 3. More number of respondents knew the consortium through library staff
- 4. Maximum number of users were accessing e-journals from their respective departments
- 5. A good number of users were accessing the e-journals for their study/research.
- 6. Maximum number of users were referring peer reviewed journals
- 7. More number of users were using My Journals option. 8. Maximum number of users were accessing ejournals through the keyword search method and they were accessing full text of the articles
- 9. Maximum number of respondents stored articles in a separate folder for further reference

- 10. All the respondents agreed that e-journals had a positive impact on their study/research
- 11. Maximum numbers of users were satisfied with the Internet facility
- 12. A good number of users opined that information content on e-journals was better than print versions.
- 13. Maximum number of users felt that unfamiliarity of the search methods was itself a problem
- 14. Maximum number of users are felt the need for training on how to use e-journals.
- 15. Maximum number of users opined that UGC-Infonet consortium was a boon for them.
- 16. 113 (76.35%) respondents found some problems with the unfamiliarity regarding the search methods and about 102 (68.91%) respondents stated that the training programme was required. The authorities of Sri Venkateswara University Library needed to take necessary steps regarding the training programme.

Recognizing the significance of consortia in the networked soceity, many academic institutions and libraries in India have setup consortia for E-resource sharing. UGC-Infonet facilitating access to select journals to all researchers. The present study reveals that UGC-Infonet has a positive impact on users' study/research.

References:

- Ahmad, N., Basha, I., and Fatima, N. (2012). Use of UGC-Infonet Consortia by the Research Scholars at University of Delhi: A Survey. Library Philosophy and practice. Retrieved from http://unllib.unl.edu/LPP/on 27th July, 2014.
- [2]. R.K. Bhatt, (2010). Use of UGC-Infonet Digital Library Consortium resources by research scholars and faculty members of the University of Delhi in History and Political Science: A study. Library Management, Vol. 31, 4/5, pp.319 – 343
- [3]. Vishala,K., B and Bhandi, M.K.(2005). Access to E-journals in Library and Information Science Area through UGC-INFONET Project, SRELS Journal of Information Management, 42 (4),pp465-482.
- [4]. Madhusudhan, M. (2008) "Use of UGC-Infonet e-journals by research scholars and students of the University of Delhi, Delhi: A study", Library Hi Tech, Vol. 26, 3, pp.369 386
- [5]. Baskaran, C and Kishore Kumar, S. (2013). Scholarly Journals Access through UGC-INFONET among the faculty members in Alagappa University, Karaikudi, Tamilnadu. SRELS Journal of Information Management, 50,2, pp201-207.
- [6]. Nagesh Lakshman, D and Neela, J.D.(2013). Usage study of UGC-INFONET E-resources at University of Pune, DESIDOC Journal of Library and Inforamtion Technology, 33,5, pp385-393
- [7]. Mukherjee, B and Prashant Kumar. (2010).Use of UGC-INFOENT E-Journals by research scholars of the Banaras Hindu University Varanasi, A Case Study, Annals of Library and Information Studies, 57 (4), pp339-347.
- [8]. <u>http://www.inflibnet.ac.in/econ/jccc.php</u>. Retrieved on 24th July, 2014.
- [9]. <u>http://lib.svuniversity.ac.in/svu/about_us.htm</u>. Retrieved on 24th July, 2014