# On The Dynamics Of Galactic Cosmic Rays In The Atmosphere.

<sup>1</sup>umahi, E.A.,<sup>2</sup>okpara,P.A.,<sup>1</sup>oboma,D.N.,<sup>3</sup>udeaja,V.N.,<sup>4</sup>anih,J.O.,<sup>5</sup>onyia,A.I., <sup>6</sup>adieme,G.I.,<sup>7</sup>nnachi N.O.,<sup>1</sup>agha,S.O.,<sup>1</sup>onah,D.U.,<sup>1</sup>agbo,P.E.,<sup>1</sup>anyigor,I. S. And <sup>1</sup>ekpe J.E.

<sup>1</sup>Department of Industrial Physics Ebonyi State University, Abakaliki, Nigeria.
 <sup>2</sup>Department of Industrial Mathematics and Applied Statistics Ebonyi State University, Abakaliki, Nigeria.
 <sup>3</sup>Department of Medical Laboratory Science, Ebonyi State University, Abakaliki, Nigeria.
 <sup>4</sup>Department of Physics, Federal College of Education Eha-amufu, Enugu State, Nigeria.
 <sup>5</sup>Department of Industrial Physics, Enugu State of Science and Technology, Enugu State, Nigeria.
 <sup>6</sup>Department of Science Lab (Physics Option), Federal Polytechnic Oko, Anambara State, Nigeria.
 <sup>7</sup>Department of Science Education, Ebonyi State University, Abakaliki, Nigeria.

**Abstract:** A review of Galactic Cosmic Rays (GCRs) in the Earth's atmosphereis presented. The results of the characterizations of the Galactic Cosmic Rays (GCRs) and Solar Cosmic Rays(SCRs) against time/days shows significant variations. Most of the variations in the months showed that high GCRs corresponds to low SCRs. In the contrary, high GCRs and SCRs were recorded in the months of August and November, 2006. In addition, the anti-correlation coefficient, **r** between GCRs and SCRs, ranges from -0.001 to -0.400 which shows that the events originates from different sources. The low level of **r** in these resultindicates that other solar activities such as sunspot, coronal mass ejection and solar wind directly enters the Earth's atmosphere.

Keywords: Cosmic Rays – Solar flare – Ionization – Solar Activity.

# I. Introduction

The dynamics of Galactic Cosmic Rays (GCRs) in the earth's atmosphere generates ionizationandnuclear-electromagnetic cascade with enhance hazard to astronauts, communication, human DNA and cells. The main origin of these rays are from our solar system, in which sun is the driving source were sporadic particles are released into space during solar flares, which are known as Solar Cosmic Rays (SCRs). They are high energy protons from the sun and from outside our solar system another high energy proton and heavy ions originate, which are known as Galactic Cosmic Rays (GCRs) . The composition of this GCRs primariesare proton (~ 10%) and electrons (~1%). The contribution of this GCRs is to generate ionizing radiation loses due to ionization and nuclear-electromagnetic cascade in the earth's atmospheric. The increase rate of ionization that takes place in the earth's atmosphere is the most dangerous emissions from this radiations, including protons, x- Rays and ultraviolent radiations (UV). In spite of these, the continuous monitoring of the Earth's atmospheric ionization remains unlimited for the lives astronomers, astrophysics and space scientist globally (Umahi, 2016a).

The region of the Earth's atmosphere ranging from 50 to 80km above the sea level, create an independent galactic charged particles interaction (Velinov, 1974; Nestorov1969; Velinov*et al.*, 2013). Then, the particles ionize the entire earth's atmosphere up to 100km. Furthermore, above 100km altitude, the contributions of the electromagnetic spectrum dominates (Velinov*et al.*, 2013). Based on these, the particles influences the ionization, chemical and electrical conditions in the atmosphere between 5 - 100km. Contrary, near Earth's surface (between 0 - 5km), an additional source of ionization occurs via natural radioactivity of the soil may introduce radon gas emission in some regions (Usoskin*et al.*, 2011).

Several authors have investigated the atmospheric ionization by GCRs (Veinov 1968, 1970, 1974 and 2013; Usoskin et al., 2008, 2011; Tinskey and Zhon, 2006). They also studiedair shower (Dorman2004).The other effects of GCRs in the Earth's atmosphere are globally contemplated (Tinsley and Hechs, 1993; Tonev and Velinov, 2011).The effect of high energetic charged galactic particles have been investigated (Umahi, 2016b). Thehigh galactic cosmic rays and solar rays (such as solar flare) are combined as GCRs and used in this work. This paper will be focused on the statistical review of GCRs in the Earth's atmosphere.

# II. Galactic Cosmic Rays

Galactic Cosmic Rays (GCRs) are high energetic particles originated from galaxies outside our solar system and interplanetary space (Shikaze et al.,2007). The GCRs that enters the Earth's atmosphere are classified as primary cosmic rays (Seo et al.,1991). The major dominated composition of these primary cosmic rays is proton ( $\sim 10\%$ ) while the minor composition are electrons ( $\sim 1\%$ ). The scientific community are

interested in the effects of ionization and nuclear-electromagnetic cascade due to space radiation on the Earth's atmosphere.

The ionization due to galactic cosmic rays (GCRs) is always present in the atmosphere, and it changes with the 11-year solar cycle due to the solar modulation. Primary cosmic rays initiate a nucleonic-electromagnetic cascade in the atmosphere, with the main energy losses at altitudes below 30 km resulting in ionization, dissociation and excitation of molecules (Dorman, 2004).

In addition, the impact of cosmic rays on the ozone layer and formation of clouds in the troposphere becomes a new interested area for study. It is important to know precisely that the cosmic ray induced ionization (CRII) and its variations with the location, time, solar and geomagnetic activity. They also affect the ozone creation and depletion which the chemical process in the Earth's stratosphere (Brasseur and Solomon, 2005).

### III. Galactic Solar Radiation

In the same way, sporadic solar flare particles have been reported to have a direct effect on the Earth's atmosphere (Single et al. 2010). The intensity of the solar flare radiation does travel in 8 - 10 minutes interval to the Earth's surface. They are the most sudden, rapid, intense variation in brightness and energetic explosions in the solar system. A solar flare occurs when magnetic energy ranging from  $10^{27}$  ergs/s to  $10^{32}$  erg/s that has built up in the solar atmosphere is suddenly released from the corona of the sun (Umahi, 2016b). The radiation is emitted virtually across the entire electromagnetic spectrum from radio wave (at long wavelength end) through optical emission to x-rays and gamma-rays (at the short wavelength end). The amount of energy released is the equivalent of millions of hundred megaton hydrogen bombs exploding at the same time. The first solar flare recorded in astronomical literatures was on September 1, 1859. Two scientists, Richard C. Carrington and Richard Hodgson, were independently observing sunspot when they viewed a large flare in white light. The compositions of solar flare are protons, electron and heavy nuclei. When they penetrate the Earth's atmosphere, they can cause ionization and expand the Earth's upper atmosphere. Solar flares occur at solar minimum and at solar maximum every day. The number of solar flare in the Earth's atmosphere increases with decreasing intensity to the limit of the sensitivity of the instrument that has been used to detect them. The statistics of flares that were detected from 1980 - 1989 with the Hard x- rays Burst Spectrometer on the Solar Maximum Mission show that flares occurred at an average rate of  $\sim 1$  per day at solar minimum. At solar maximum, the average rate was as high as 20 per day (average over a 6 months interval). So the rate at solar maximum is roughly a factor of 10 greater than solar minimum. It is important to realize, however, that the solar rate is very irregular. They can be long period of time at solar minimum when no detectable flare occur. Then, a large active region can form and produce many flares in just a few days (Umahi, 2016b).

## IV. Modeling Of Atmospheric Ionization

Balloons (Bazilevskaya, 2000,Neher, 1971; Lowder et al. 1972; Rosen et al. 1985; Ermakov et al. 1997), Rockets (Burger et al., 2000), and Spacecrafts (Shea and Smart, 1996) are initially used in observing the ionization rates and level in the Earth's atmosphere at different latitude. Currently, numerous ground base observatory centers/networks and teams of astrophysics have been empowered to observe and measure the atmospheric mechanism and ionization process (Simpson, 2000). Many countries are observing and collecting data from activities in the atmosphere due to GCRs and SCRs. Most of these data are available for use to study the earth's atmosphere from observatory centers.

Various methods have been applied to interpret these observations and measurements of ionization and nuclear-electromagnetic cascades effects in the Earth's atmosphere. These methods are as follows: the empirical profiles of the ionization effects until 100 km, the quantitative model of the atmospheric ionization (Velinov, 1966; O'Brien ,1971; Dorman and Krupitskaya 1975; Mishev and Velinov, 2008), the analytical approximation model of the cosmic ray ionization losses (Velinov, 1970; Dorman and Kozin, 1983; Velinov and Mateev, 2008), the Monte Carlo CORSIKA (COsmic Ray SImulations for KAscade) for modeling the atmospheric nucleonic-electromagnetic cascade, ionization and electrical parameters in the planetary atmosphere (Hecketal. 1998; Velinov and Mishev, 2007; Vainio et al. 2009; Singh et al., 2011; Velionov et al., 2013).

Further, convincingworks of COST-724 action (2003–2007) gave their interpretation as follows: the numerical GCRs ionization models (Usoskinetal., 2008, 2009), Sofia model of analytical approximation of the direct ionization (Velinovet al. 2004; BuchvarovaandVelinov2005), CORSIKA Monte-Carlo package extended by FLUKA package to simulate the low-energy nuclear interactions (Velinov and Mishev, 2008; Mishev and Velinov, 2007; Mishev et al., 2010 and Schroter et al., 2006), Oulu CRAC (Cosmic Ray Atmospheric Cascade) model for direct ionization ofGCR particles (Usoskin et al., 2005; Usoskin and Kovaltsov, 2006), Bern model (ATMOCOSMICS/PLANETOCOSMICS code) using the GEANT-4 Monte-Carlo simulation package (Agostinelli et al., 2003; Desorgher et al., 2005; Scherer et al., 2007), CORSIKA and GEANT-4 code for the

cascade evolution in the atmosphere, simulating the interactions and decays of various nuclei, hadrons, muons, electrons and photons (Usoskin et al., 2008)

#### V. Data And Result Analysis

The data for GCRs and SCRs were from Solar Soft Data Centre (SSDC) and Space Physics Interactive Data Resources (SPIDR) of 2006. These measurements were grouped in three months of a minimum of 720 hours interval to cover the 12- months of events and they are arranged in a tabular form on excel spread sheet. On the sheet, the data were treated with threshold values for GCR and SCR measurements in each event. The variations in each of the group of GCRs and SCRs (measured in counts) against time (measured in hours) are shown in a graphical form in figs. 1 to 4.

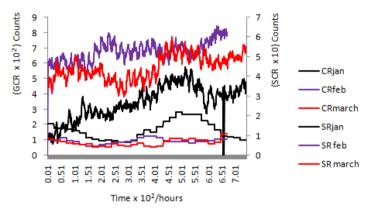
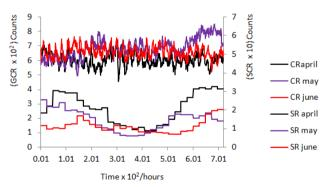
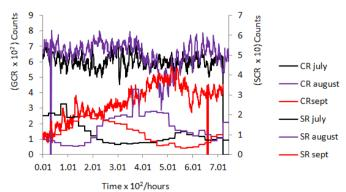


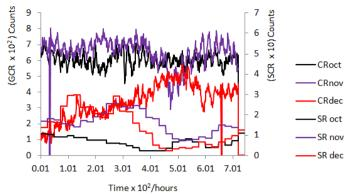
Fig.1. Variations of Galactic Cosmic Rays (GCRs) and Solar CosmicRays (SCRs) against Time/hours. The colour keys for GCRs and SCRs: the month of January is black; the month of February is blue and the month of March red.



**Fig.2.** Variations of Galactic Cosmic Rays (GCRs) and Solar Cosmic Rays (SCRs) against Time/hours. The colour keys for GCRs and SCRs: the month of April is black;the month of May is blue and the month of June is red.



**Fig.3** Variations of Galactic Cosmic Rays (GCRs) and Solar Cosmic Rays (SCRs) against Time/hours. The colour keysfor GCRs and SCRs: the month ofJuly is black;the month ofAugust is blue and the month of September is red.



**Fig.4** Variations of Galactic Cosmic Rays (GCRs) and Solar Cosmic Rays (SCRs) against Time/hours. The colour keys for GCRs and SCRs: the month ofOctober is black; the month ofNovemberis blue and the month of December is red.

In addition to the above variations, a correlation analysis of excel program were carried out in order to ascertain the level of relationship between GCRs and SCRs. The results of the correlation coefficient, r, ranges from -0.001 to -0.400.

#### VI. Discussion And Conclusions

The results of the statistical study of the two events (i.e. GCRs and SCRs) showed significant characterization. The GCRs showed a continuous variation with time while the SCR showed a slight block variations with time in all the 8,808 hourly events in 2006. This variations are in agreement with some authors (Usoskin*et al.*,2009; Velinov*et al.*,2013;Umahi 2016a and 2016b). In the result no GCRs detection was observed in some months. On the other side of the events, solar flare showed high significant variations in all the months. In comparism on the variation between GCRs and SCRs, fig.1 showed that the event of GCRs is high while the SCRs is low in the month of February; fig.2 showed that the GCRs is high while the SCRs is low in the month of February; fig.2 showed that the GCRs are high in the months of August and November respectively. The correlation coefficients, r between GCRs and SCRs are anti-correlation, ranging from -0.001 to -0.400. The anti-correlation coefficient is in agreement with other authors (Usoskin*et al.*,2009; Velinov*et al.*,2016b).

In conclusions, the observatory stations exploring the earth's atmosphere records measurements of GCRs and SCRs on hourly events for the year, 2006. The interpretation of these measurements are being investigated. The graphical analysis showed that they are presents of GCRs and SCRs in the earth's atmosphere. The hourly variation of GCRs indicates a continuous arrival of events with variation in amplitude, except when arrivals are not recorded. This may be attributed to the instrumental rigidity (GV). But, the hourly variation of SCRs is constantly continuous for some seconds, their amplitude also varies. Finally, the anticorrelation coefficient found in these results shows that the events originate from different sources.

#### Acknowledgement

The author is grateful to the contributions of Mr. OkpagaAfamefuna M., Mr. UdaCallistus N., Mr. UkojiNnanna, U., Mr. NwuzorOgochukwu C. and Mr. EzeTochukwu, S.M. Finally, to my wife (Mrs. Lilian C. Umahi) and my children (Chidera, Sopuruchukwu, Kasiemobi, Ugochukwu and Chukwuebuka), for accommodating my long absence in the home during the pursuit of this work.

#### References

- [1]. Buchvarova, M., and Velinov, P.I.Y., 2005. Modeling spectra of cosmic rays influencing on the ionospheres of earth and outer planets during solar maximum and minimum, J. Adv. Space Res., **36** (11), 2127–2133.
- [2]. Brasseur, G., and S. Solomon, 2005. Aeronomy of the Middle Atmosphere, Springer, Dordrecht.
- [3]. Bazilevskaya, G.A., 2000. Observations of Variability in Cosmic Rays, Space Sci. Rev., 94, 25-38.
- [4]. Bazilevskaya, G.A., Usoskin, I.G., Fluckiger, E.O., Harrison, R.G. Desorgher, L.., et al., 2008. Cosmic ray induced ion production in the atmosphere, Space Sci. Rev., 137, 149–173.
- [5]. Burger, R.A., M.S. Potgieter, and B. Heber., 2000. Rigidity dependence of cosmic ray proton latitudinal gradients measured by the Ulysses spacecraft: implications for the diffusion tensor, J. Geophys. Res., 105, 27447.
- [6]. Desorgher, L., E. Fluckiger, M. Gurtner, M.R. Moser, R. Bu" tikofer, et al., 2005. Atmocosmics: a GEANT4 code for computing the interaction of cosmic rays with the Earth's atmosphere, Int. J.Mod. Phys., A 20 (29), 6802–6804.
- [7]. Dorman, L.I., 2004. Cosmic Rays in the Earth's Atmosphere and Underground, Kluwer Academic Publishers, Dordrecht.
- [8]. Dorman, L.I., and I.D. Kozin, 1983. Cosmic Radiation in the Upper Atmosphere, Fizmatgiz, Moscow.
- [9]. Dorman, L.I. and Krupitsakaya, T.M., 1975. Calcalution of Expected ratio of Solar Cosmic Ray ion generation speeds on different altitudes, in Cosmic Rays Nauka, Moscow, 15, 30-33.

- [10]. Ermakov, V.I., Bazilevskaya, G.A., Pokrevsky, P.E., Stozhkov, Yu.I. 1997. Ion balance equation in the atmosphere. J. Geophys. Res.,102(D19), 23413–23419.
- [11]. Heck, D., J. Knapp, J.N. Capdevielle, G. Schatz and T. Thouw, 1998. CORSIKA: A Monte Carlo Code to Simulate Extensive AirShowers, Forschungszentrum Karlsruhe Report FZKA 6019.
- [12]. Lowder, W.M., Raft,P.D., and Beck, H.L., 1972. Experimental determination of cosmic-ray charged particle intensity profiles in the atmosphere, in: Procs. National Symp. on Natural and Manmade Radiation in Space (Eds. E.A. Warman), Las Vegas, 1971, NASA, 908-913.
- [13]. Mishev, A., and Velinov, P.I.Y.,2007. Atmosphere ionization due to cosmic ray protons estimated with CORSIKA code simulations, C.R.Acad. Bulg. Sci.,60 (3), 225-230.
- [14]. Mishev, A., and Velinov, P.I.Y., 2008. Effects of atmospheric profile variations on yield ionization function Y in the atmosphere, C.R.Acad. Bulg. Sci., 61 (5), 639–644.
- [15]. Mishev, A., Velinov, P.I.Y., and Mateev, L., 2010. Atmospheric ionization due to solar cosmic rays from 20 January 2005 calculated with Monte Carlo simulations, C.R. Acad. Bulg. Sci.,63 (11), 1635–1642.
- [16]. Neher, H.V., 1971. Cosmic rays at high latitude and altitudes covering four solar maxima, J. Geophys. Res., 76, 1637-1651.
- [17]. O'Brien, K., 1971. Cosmic Ray Propagation in the Atmosphere, J. NuovoClimento A, 3(4), 521-547.
- [18]. Rosen, J.M., Hofmann, D.J., and Gringel, W., 1985. Measurements of ion mobility to 30 km, J. Geophys. Res., 90(D4), 5876-5884.
- [19]. Scherer, K., Fichtner, H., Borrmann, T., Beer, J., Desorgher, L., Flu kiger, E., and Fahr, H.-J., 2007. Interstellar-terrestrial relations: variable cosmic environments, the dynamic heliosphere, and their imprints on terrestrial archives and climate, Space Sci. Rev., 127, 327–465.
- [20]. Schroter, J., Heber, B., Steinhilber, F., KallenrodeM.B., 2006. Energetic particles in the atmosphere: A Monte-carlo simulation. Adv. Space Res., 37, 1597-1601.
- [21]. Shikaze, Y., Haino,S., Abe, K.,Fuke, H., Hams,T., et al., 2007, Measurements of 0.2–20 GeV/n cosmic-ray proton and helium spectra from 1997 through 2002 with the BESS spectrometer, Astropart.Phys.,28, 154.
- [22]. Shea, M.A., Smart, D.F., 1996. Overview of the effects of solar-terrestrial phenomena on man and his environment. NuovoClimento19c (6), 945-952.
- [23]. Singh, A.K., Siingh, D., and Singh, R.P., 2010. Space weather: physics, effects and predictability, Surv. Geophys., 31, 581–638.
- [24]. Seo, E.S., Ormes, J.F., Streitmatter, R.E., Stochaj, S.J., Jones, W.V., et al., 1991. Measurement of cosmic-ray proton and helium spectra during the 1987 solar minimum, Astrophys. J., 371, 763.
- [25]. Singh, A.K., Singh, D., and Singh, R.P., 2011. Impact of galactic cosmic rays on Earth's atmosphere and human health, Atmos. Environ., 45, 3806–3818.
- [26]. Simpson J. A., 2000. The cosmic Ray nucleonic component; the invention and scientific uses of the neutron monitor, space sci. Rev., 93 PP 11-32.
- [27]. Tinsley, B.A., and Zhou, L., 2006. Initial results of a global circuit modelwith stratospheric and tropospheric aerosols, J. Geophys. Res., 111, D16205.
- [28]. Tinsley, B.A., and Heelis, R.A., 1993. Correlations of atmosphericdynamics with solar activity: evidence for a connection via thesolar wind, atmospheric electricity, and cloud microphysics, J.Geophys. Res., 98, 10375–10384.
- [29]. Umahi, A.E., 2016a. Effects of Cosmic Rays and Solar Flare Variations in Earth's Atmospheric Mechanism and Ionization.Middle East Journal of Scientific Research (imprint).
- [30]. Umahi, A.E., 2016b. Impact of High Energy Charged Galactic Particle Variations in the
- [31]. Earth Atmosphere. Middle East Journal of Scientific Research (imprint).
- [32]. Usoskin, I., Alanko-Huotari, K., Kovaltsov, G., and Mursula, K., 2005. Heliospheric modulation of cosmic rays: Monthly Reconstruction for 1951–2004, J. Geophys. Res., 110 (A12), CiteID: A12108.
- [33]. Usoskin, I, L. Desorgher, Velinov, P.I.Y., Storini, M., Flueckiger, E., Buetikofer, R., and Kovalstov, G.A., 2009. Solar and galactic cosmic rays in the Earth's atmosphere, ActaGeophys., **57**(1): 88–101.
- [34]. Usoskin, I., and Kovaltsov, G., 2006. Cosmic ray induced ionization in the atmosphere: full modeling and practical applications, J. Geophys. Res., 111, D21206.
- [35]. Usoskin, I., Desorgher, L., Velinov, P.I.Y., Storini, M., Flueckiger, E., Buetikofer, R., and Kovalstov, G.A., 2008. In Solar and Galactic Cosmic Rays in the Earth's Atmosphere. Developing the Scientific Basisfor Monitoring, Modeling and Predicting Space Weather, editedby Lilensten, J., COST 724 Final Report, COST Office, Brussels, 127–135.
- [36]. Usoskin, I.G., Kovaltsov, G.A., Mironova, I.A., Tylka A.J. and Dietrich, W.f., 20!1. Ionization effect of soalr Particle GLE events in low and Middle Atmosphere, Atmos Chem. Phy., 11, 1979-1988.
- [37]. Vainio, R., Desorgher, L., Heynderickx, D., Storini, M., Flu ckiger, E., et al., 2009. Dynamics of the Earth's particle radiation environment, Space Sci. Rev., 147, 187–231.
- [38]. Velinov, P.I.Y., 1966. An expression for ionospheric electron production rate by cosmic rays, C.R. Acad. Bulg. Sci., **19** (2), 109–112.
- [39]. Velinov, P.I.Y., 1968. On ionization in the ionospheric D region by galactic and solar cosmic rays, J. Atmos. Terr. Phys., 30, 1891– 1905.
- [40]. Velinov, P.I.Y., 1970. Solar cosmic ray ionization in the low ionosphere, J. Atmos. Terr. Phys., 32, 139–147.
- [41]. Velinov, P.I.Y., 1974. Cosmic ray ionization rates in the planetary atmospheres, J. Atmos. Terr. Phys., 36, 359–362.
  [42]. Velinov, P.I.Y., Asenovski, S., and Mateev, L., 2011. Simulation of cosmic ray ionization profiles in the middle atmosphere.
- [42]. Velinov, P.I.Y., Asenovski, S., and Mateev, L., 2011. Simulation of cosmic ray ionization profiles in the middle atmosphere and lower ionosphere on account of characteristic energy intervals, C.R.Acad. Bulg. Sci., 64 (9), 1303–1310.
- [43]. Velinov P., Ruder, H., Mateev, L., et al. 2004. Method for calculation of ionization profiles caused by cosmic rays in giant planet ionospheres from jovian group, Adv. Space Res., 33, 232-239.
- [44]. Velinov, P.I.Y., Mateev, L. and Ruder, H., 2008. Generalized model ofionization profiles due to cosmic ray particles with charge Z inplanetary ionospheres and atmospheres with 5 energy intervalapproximation of the ionization losses function, C.R. Acad. Bulg.Sci.,61 (1), 133–146.
- [45]. Velinov, P.I.Y. and Mateev, L., 2008. Improved cosmic ray ionization model for the system ionosphere atmosphere. Calculation of electron production rate profiles, J. Atmos. Sol. Terr. Phys., 70, 574–582.
- [46]. Velinov, P.I.Y., and Mishev, A., 2007. Cosmic ray induced ionization in the atmosphere estimated with CORSIKA code simulations, C.R.Acad. Bulg. Sci., **60** (5), 495–502.
- [47]. Velinov, P.I.Y., Asenovski, S., Kudela, K., Lastovicka, J., Mateev, L., Mishev, A. and Tonev, P., 2013. Impact of Cosmic Rays and Solar Energetic Particles on the Earth's Ionosphere and Atmosphere, J. Space weatherspace clim.3(A14), pp:1-17.